

SO 9001

Appelsgarten 2, 53879 Euskirchen, Germany

EUROPEAN SPACE AGENCY CONTRACT REPORT The work described in this report was done under ESA contract. Responsibility for the contents resides in the author or organisation that prepared it.

Survey of Total Ionising Dose Tolerance of Power Bipolar Transistors and Silicon Carbide Devices for JUICE

TN5.3 TID Test Report (LDR / HDR) for

Power Bipolar Transistor

2N7371

Manufacturer: Microsemi

Date code/Lot code: 9D1633 / 1TWO086021

Report no.	Version	Date	NEO no.
016/2017	1.0	2018-10-16	NEO-14-086
Author	Coauthors	Checked by	Project
Michael Steffens +49 2251 18-222 michael.steffens@int.fraunhofer	 c.de	Simone Schmitz	Survey of Total Ionising Dose Tolerance of Power Bipolar Transistors and Silicon Carbide Devices for JUICE (AO/1- 7859/14/NL/SW)
Customer		Project manage	ement
European Space Agency (ESA), contract number 4000113976/15/NL/RA		5	tor: Stefan Höffgen (INT) oject Officer: Marc Poizat
			STEM CERTING



Document Approval

Project	AO/1-8148/14/NL/SFe	
Project Title	Survey of total ionising dose tolerance of power bipolar transistors and Silicon Carbide devices for JUICE	
Doc ID D5.3		
Document Title TN5.3: TID Test Report (LDR / HDR) for Power Bipolar Transistor 2N		
Issue.Revision Draft.0		
Date	2018-09-27	

Prepared by	
	Name: Michael Steffens, INT

Approved by	
	Name: Stefan Höffgen, INT

Accepted by	
	Name: Marc Poizat, ESTEC

Version history

Table 1: Revision history

Version	Date	Changed by	Changes
1.0	2018-09-27	Steffens	Initial release
2.0	-	-	
	-	-	



Table of contents

Docume	nt Approval2
1	Introduction5
2	Summary6
3	Sample preparations9
4	Irradiation conditions12
5	Measurement parameters
6	Enhancement Factor Calculation22
7	Results LDR23
8	Results HDR
9	Results of Enhancement Calculation62
Α	Fraunhofer INT63
В	Irradiation details LDR66
С	Irradiation Documentation LDR69
D	Irradiation details HDR70
Е	Irradiation documentation HDR73



List of figures

Figure 1: LDR: Overview of results	8
Figure 2: HDR: Overview of results	8
Figure 3: The ESD package with the samples	9
Figure 4: Sample marking.	10
Figure 5: Bias board	14
Figure 6: LDR tests: Board fixture at TK100	
Figure 7: HDR tests: Board fixture at TK1000B	15
Figure 8: Bias conditions and equipment.	15
Figure 9: LDR: Environment variables during irradiation. Several interrupts can be seen in the cu	urves
some of which are due to errors in the monitoring system and some due to maintenance	16
Figure 10: HDR: Environment variables during irradiation	17
Figure 11: Measurement equipment/setup	19
Figure 12: Test setup: SMUs	20
Figure 13: LDR: Environment variables during measurements	21
Figure 14: HDR: Environment variables during measurements	21
Figure 15: TK100 irradiation facility	66
Figure 16: TK1000B irradiation facility	
	/0

List of tables

Table 1: R	Revision history	2
Table 2: S	Summary	6
Table 3: S	Sample shipment	9
Table 4: S	Sample marking 1	1
Table 5: L	LDR: Irradiation steps 1	2
	HDR irradiation steps 1	
Table 7: L	LDR: Environmental variables during irradiation1	6
Table 8: H	HDR: Environmental variables during irradiation1	7
Table 9: N	Measurement parameters1	8
Table 10:	: Measurement equipment 1	9
Table 11:	: LDR: Environment variables during measurements	21
Table 12:	: HDR: Environment variables during measurements	21
Table 10: Table 11:	: Measurement equipment	19 21



1 Introduction

1.1 Scope

The Fraunhofer Institute for Technological Trend Analysis (INT) carried out a series of Co-60 irradiations on Power Bipolar Transistor 2N7371 from Microsemi for the ESA project "Survey of Total Ionizing Dose Tolerance of Power Bipolar Transistors and Silicon Carbide Devices for JUICE" (ESA-TOPSIDE, AO/1-8148/14/NL/SFe) under contract number 4000113976/15/NL/RA.

Two sets of components were tested at distinct dose rates, one within the standard rate Window 1 of ESCC 22900 [3], labelled "HDR-Test" in this report, and one at or below the low rate Window 2 of ESCC 22900, labelled "LDR-Test".

This reports documents the preparation, execution and the results of these tests.

1.2 Applicable Documents

- [AD1] ITT/AO/1-8148/14/NL/SFe "Statement of work: Survey of Total Ionizing Dose Tolerance of Power Bipolar Transistors and Silicon Carbide Devices for JUICE"
- [AD2] Proposal for ITT/AO/1-8148/14/NL/SFe, Fraunhofer INT

1.3 Reference Documents

- [1] Website of Fraunhofer INT: http://www.int.fraunhofer.de
- [2] Guidelines for Evaluating and Expressing the Uncertainty of NIST Measurement Results, B.N. Taylor and C.E. Kuyatt, NIST Technical Note 1297, 1994, http://www.nist.gov/pml/pubs/tn1297/index.cfm.
- [3] ESCC Basic Specification No. 22900, issue 5, June 2016
- [4] Datasheet of Power Bipolar Transistor 2N7371, "PNP Darlington High Power Silicon Transistor", Microsemi, T4-LDS-0318, Rev. 1, (9/16/13)
- [5] TN2.3 "TID Test Plan 2N7371 (HDR+LDR)", Issue 1, 2017-02-02
- [6] MIL-STD-883K w/CHANGE 2, Method 1019.9, "Ionizing Radiation (Total Dose) Test Procedure", 2017



2 Summary

Table 2:	Summary
10010 2.	Sannary

Test Report Number	016/2017		
Project (INT)	NEO-14-086		
Customer	European Space Agency (ESA), contract number 4000113976/15/NL/RA		
Contact	Project Coordinator: Stefan Höffgen (INT)		
	ESA Technical Project Officer: Marc Poizat (ESA/ESTEC)		
ESA project / contract number	AO/1-8148/14/NL/SFe 4000113976/15/NL/RA		
Device under test	2N7371		
Family	Power Bipolar Transistor		
Technology	PNP high voltage bipolar transistor		
Package	TO-254AA		
Date code / Wafer lot	9D1633 / 1TWO086021		
SN	Low dose rate (LDR-Test): Biased (5x): # 2, 3, 4, 5, 6 Unbiased (5x): # 7, 8, 9, 10, 11 Reference (1x): # 1 High dose rate (HDR-Test): Biased (5x): # 13, 14, 15, 16, 17 Unbiased (5x): # 18, 19, 20, 21, 22 Reference (1x): # 12		
Manufacturer	Microsemi		
Irradiation test house	Fraunhofer INT		
Radiation source	Co-60		
Irradiation facility	LDR: TK100, HDR: TK1000B		
Generic specification	ESCC 22900 lss. 5		
Detail specification	ESCC 22900 lss. 5		
Test plan	TN2.3 "TID Test Plan 2N7371 (HDR+LDR)", Issue 1, 2017-02-02		
Max. test level	200 krad(Si)		
Dose steps	LDR: Multiple: 10, 21, 33, 46, 101, 150, 204 krad(Si) HDR: Multiple: 10, 20, 30, 50, 100, 150, 200 krad(Si)		
Dose rate	LDR: Start @ 34.6 rad(Si)/h – Stop @ 32.3 rad(Si)/h HDR: 10.9 krad(Si)/h		



Start of irradiation	LDR: 2016-10-26 16:50,
	HDR: 2017-08-02 06:14
Stop of irradiation	LDR: 2017-07-12 10:00
	HDR: 2017-08-03 12:22
Non-Homogeneity in DUT	LDR: < 2%
	HDR: 8.3%
Annealing	LDR/HDR: 24h @RT
	LDR: 168 h @ 100°C
	HDR: 144h @ 100°C, 18h @RT, 69h @ 100°C (see comments)
Electrical measurements/ Parameters tested	$V_{(Br)CEO}$ (Ic@ -100V), Iceo, Icex, Iebo, Vce(sat), VBE(sat), hfe1, hfe2

2.1 Comments

- During the conduction of both test campaigns, some deviations from the requirements of ESCC 22900 occurred:
 - in two instances the time gap between stop of irradiation and the start of the next step was about 4 minutes longer than allowed.
- HDR test:
 - The tests of the 2N7371 were performed simultaneously to the tests of the 2N7370.
 - Due to a furnace malfunction during the high temperature accelerated ageing anneal the DUTs spend approx. 18 h at room temperature. After 144 h at 100°C and 18 h at RT, the DUTs were left at 100°C over the weekend for another 69 h.
- LDR test:
 - Other tests, e.g. the other bipolar power transistors of the project, were performed simulateously to the LDR tests at the same facility TK100. Several breaks of the irradiation were necessary to conduct these tests. For the 2N7371 these interruptions were approx. 11 minutes on average and max. 2h (due to maintenance).
 - The dose steps in the HDR test were within timing accuracies at the scheduled total dose levels. To avoid tests on weekends or during the night, the total dose levels in the LDR tests are different than the scheduled levels but deviate less than 10%.
 - Data of HFE 1 at the 9.71 krad(Si) was unreadable but within limits. Due to the data being lost, the respective entry in the summary and results table is marked as fail.
- Comparison with respect to ELDRS:
 - A comparison of the tests at high and low dose rate shows no significant difference for any parameter.
 - Calculation of the enhancement factor showed no ELDRS. Detailed analysis of the enhancement factor calculation is thus not included in this report.
 - We would argue that the part is not susceptible to ELDRS.



2.2 Overview of results

Figure 1: LDR: Overview of results

Pass/Fail					Total Dose	[krad (Si)]				Anne	ealing
		0	9.71	21.20	32.64	45.69	100.96	150.42	204.41	24h @ RT	68h @ 100°
Vbr_CEO	On Off										
I_Vbr_CEO	On Off										
I_CEO	On Off										
I_EBO	On Off										
V_CE_SAT	On Off										
V_BE_SAT	On Off										
HFE_1	On Off		5 5								
HFE_2	On Off										
I_CEX	On Off										

Figure 2: HDR: Overview of results

Pass/Fail					Total Dose	[krad (Si)]				Anne	aling
		PRE	10 krad	20 krad	30 krad	50 krad	100 krad	150 krad	200 krad	RT	100 °C
Vbr_CEO	On Off										
I_Vbr_CEO	On Off										
I_CEO	On Off										
I_EBO	On Off										
V_CE_SAT	On Off										
V_BE_SAT	On Off										
HFE_1	On Off										
HFE_2	On Off										
I_CEX	On Off										

Data of hfe1 at the 9.71 krad(Si) was unreadable but within limits. Due to the data being lost, the respective entry in the summary and results table is marked as fail.



Sample preparations 3

Sample shipment 3.1

A total of 27 Samples were procured by INT at a commercial supplier (Mouser) for the conduction of these tests for ESA.

Table 3: Sample shipment

Samples ordered	Samples received	Samples sent back
December 2015	September 2016	still at INT



Figure 3: The ESD package with the samples



3.2 Sample identification/ marking

The samples were mounted on an adapter, to ease the exchanging, plugging and storage of the samples.

Figure 4: Sample marking. Top image: LDR-Test, bottom image: HDR-Test.



The samples were colour marked to differentiate the samples between each other and to separate the samples of the different campaigns or types.

3.3 Sample safekeeping

The samples were stored in an Electro-Static Discharge (ESD) box (Figure 4) to handle them safely during the test, the interim storage after the last measurement and the final shipment.



Table 4: Sample marking				
Test	Condition	Label	S/N (INT)	Color Code
	Control sample	REF#1	1	
		ON#1	2	
		ON#2	3	
	Biased	ON#3	4	
		ON#4	5	
Low dose rate		ON#5	6	
		OFF#1	7	
		OFF#2	8	
	Unbiased	OFF#3	9	
		OFF#4	10	
		OFF#5	11	
	Control sample	REF#1	12	
		ON#1	13	
		ON#2	14	
	Biased	ON#3	15	
		ON#4	16	
High dose rate		ON#5	17	
		OFF#1	18	
		OFF#2	19	
	Unbiased	OFF#3	20	
		OFF#4	21	
		OFF#5	22	



4 Irradiation conditions

4.1 Irradiation steps

Table	5: I	DR:	Irrad	liation	steps
rabic			maa	auon	Steps

	Step	Total	Startrate	Start Irr.	Breaks	Stop Irr.	Duration	Start Tests	Stop Tests	Dur.
	[krad(Si)]	[krad (Si)]	[rad(Si)/h]		[h:m]		[d:h:m:s]			[h:m]
0	0.00	0						26. 10.2016 13:27:00	26. 10.2016 14:54:00	1:27
1	9.71	9.71	0.0346	26. 10.2016 16:50:00		07. 11.2016 09:58:44	11d 17:08:44	07. 11.2016 10:06:00	07. 11.2016 10:59:00	0:53
2	11.49	21.2	0.0345	07. 11.2016 11:04:08		21. 11.2016 09:17:46	13d 22:13:38	21. 11.2016 09:27:00	21. 11.2016 10:11:00	0:44
3	11.44	32.64	0.0343	21. 11.2016 10:20:11		05. 12.2016 08:43:15	13d 22:23:04	05. 12.2016 08:54:00	05. 12.2016 09:34:00	0:40
4	13.05	45.69	0.0341	05. 12.2016 09:41:22	01:28	21. 12.2016 10:41:15	16d 00:59:53	21. 12.2016 10:46:00	21. 12.2016 11:27:00	0:41
5	55.28	100.97	0.0339	21. 12.2016 11:32:19	09:12	28. 02.2017 14:22:17	69d 02:49:58	28. 02.2017 14:35:00	28. 02.2017 15:15:00	0:40
6	49.45	150.42	0.0331	28. 02.2017 15:24:14	00:53	02. 05.2017 15:38:59	63d 00:14:45	02. 05.2017 15:46:00	02. 05.2017 16:18:00	0:32
7	54.01	204.43	0.0323	02. 05.2017 16:27:50	06:40	12. 07.2017 09:59:40	70d 17:31:50	12. 07.2017 10:07:00	12. 07.2017 10:39:00	0:32
8		24 h @ RT		12. 07.2017 10:45:00		13. 07.2017 10:50:00	01:00:05	13. 07.2017 10:58:00	13. 07.2017 11:24:00	0:26
9		168 h @100°0	C	13. 07.2017 11:30:00		20. 07.2017 13:45:00	07:02:15	20. 07.2017 14:04:00	20. 07.2017 14:43:00	0:39

During the conduction of both test campaigns, some deviations from the requirements of ESCC 22900 occurred:

- in two instances the time gap between stop of irradiation and the start of the next step was about 4 minutes longer than allowed.
- due to a furnace malfunction during the high temperature accelerated ageing anneal the DUTs spend approx. 18 h at room temperature. After 144 h at 100°C and 18 h at RT, the DUTs were left at 100°C over the weekend for another 69 h.

Other tests, e.g. the other bipolar power transistors of the project, were performed simulateously to the LDR tests at the same facility TK100. Several breaks of the irradiation were necessary to conduct these tests. For the 2N7371 these interruptions were approx. 11 minutes on average and max. 2h (due to maintenance).

The dose steps in the HDR test were within timing accuracies at the scheduled total dose levels. To avoid tests on weekends or during the night, the total dose levels of the LDR tests are different than the scheduled levels but deviate less than 10%.



Tal	ble 6: HDR	irradiation s	teps						
#	Step	Total	Startrate	Start Irr.	Stop Irr.	Duration	Start Tests	Stop Tests	Dur.
	[krad(Si)]	[krad (Si)]	[rad(Si)/h]			[h:m:s]			[h:m]
0	0.00	0					01.08.2017 14:19	01.08.2017 14:46	0:27
1	10.00	10	10.9000	Mi, 02. 08.2017 06:13:37	Mi, 02. 08.2017 07:08:41	0d 00:55:04	02.08.2017 07:27	02.08.2017 08:11	0:44
2	10.00	20	10.8995	Mi, 02. 08.2017 09:02:29	Mi, 02. 08.2017 09:57:34	0d 00:55:05	02.08.2017 10:24	02.08.2017 10:51	0:27
3	10.00	30	10.8990	Mi, 02. 08.2017 12:01:31	Mi, 02. 08.2017 12:56:36	0d 00:55:05	02.08.2017 13:18	02.08.2017 13:57	0:39
4	20.00	50	10.8985	Mi, 02. 08.2017 14:54:45	Mi, 02. 08.2017 16:44:53	0d 01:50:08	02.08.2017 17:07	02.08.2017 17:42	0:35
5	50.00	100	10.8979	Mi, 02. 08.2017 18:49:15	Mi, 02. 08.2017 23:24:32	0d 04:35:17	02.08.2017 23:27	03.08.2017 23:57	0:30
6	50.00	150	10.8969	Do, 03. 08.2017 01:24:08	Do, 03. 08.2017 05:59:27	0d 04:35:19	03.08.2017 06:26	03.08.2017 07:08	0:42
7	50.00	200	10.8960	Do, 03. 08.2017 07:46:38	Do, 03. 08.2017 12:21:55	0d 04:35:17	03.08.2017 12:50	03.08.2017 13:38	0:48
8		24 h @ RT		Do, 03. 08.2017 13:51:00	Fr, 04. 08.2017 15:40:00	1d 01:49	04.08.2017 15:47	04.08.2017 16:24	0:37
		144 h @100°	Ċ	Fr, 04. 08.2017 16:45:00	Do, 10. 08.2017 17:00:00	6d 00:15			
		RT		Do, 10. 08.2017 17:00:00	Fr, 11. 08.2017 11:00:00	0d 18:00			
9		69 h @100°(2	Fr, 11. 08.2017 11:00:00	Mo, 14. 08.2017 08:00:00	2d 21:00	14.08.2017 08:56	14.08.2017 09:30	0:34
				I		I I			1 1

4.2 Sample holder

A custom-build printed-circuit board (Figure 5) was manufactured to

- bias the samples according to the circuit-layout of the irradiation test plan [5] (see also chapter 4.4 Bias conditions)
- fix the samples under the radiation source (see also chapter 4.3 Geometry)
- irradiate the samples homogeneously.

In the LDR tests, the printed circuit boards were fixed to a wooden frame (Figure 6) under the radiation source at a constant distance of 60 cm. Consequently, the dose rate at the DUTs reduced over time due to the Co-60 decay (Table 5).



Figure 5: Bias board



Figure 6: LDR tests: Board fixture at TK100







Figure 7: HDR tests: Board fixture at TK1000B



4.3 Geometry

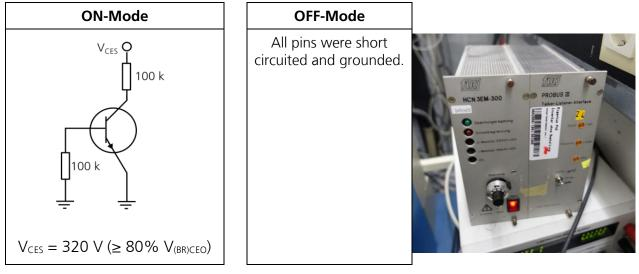
LDR tests: The irradiation parameters correspond to a sample-distance of 60 cm from the source at TK100 (Figure 6) to the object minimum.

HDR tests: The irradiation parameters correspond to a sample-distance of 14 cm from the TK1000B source (Figure 7) to the object minimum.

In each test a PMMA layer of 5 mm was placed over the DUTs to achieve charge equilibrium.

4.4 Bias conditions

Figure 8: Bias conditions and equipment. The identical Tenelec HV supply was used for LDR and HDR testing (both campaigns did not overlap in time).





During the irradiation and the subsequent annealing the samples were biased or operated according to the circuit-description of the irradiation test plan [5] (see Figure 8).

A fug HCN3EM-300 voltage supply (Eq.Id E-PS1-010) was used for biasing in both tests. The supply itself was not calibrated but the voltage was checked with a calibrated voltmeter.

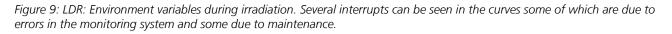
During transport from the irradiation site to the electrical measurement site and back again all terminals were shorted.

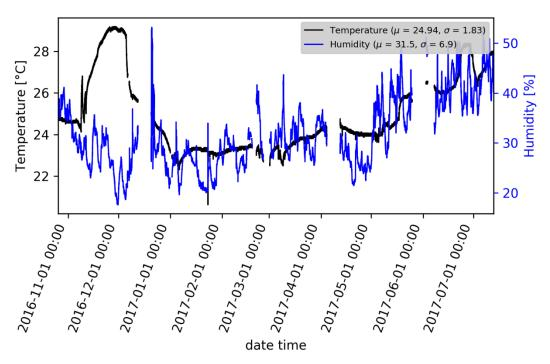
4.5 Environmental variables

All irradiation steps were done in air. The samples at TK1000B were irradiated in ambient light. The samples at TK100 were irradiated without ambient light. The parameters of the humidity and the temperature are given in the following tables and figures.

Table 7: LDR: Environmental variables during irradiation

	-	
Parameter	Value and Unit	Remarks
Humidity	31.5% ± 6.9%	Non-condensing, during irradiation and first annealing (24 h)
Temperature	24.9 °C ± 1.9 °C	During irradiation and first annealing (24 h)
Temperature	100.0 ± 3.0 °C	During second annealing (168 h)



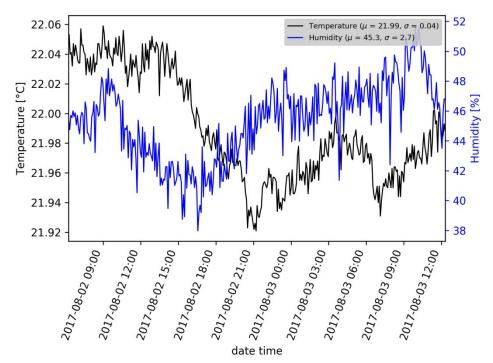




Parameter	Value and Unit	Remarks
Humidity	45.3% ± 2.7%	Non-condensing, during irradiation and first annealing (24 h). Monitoring of the humidity at the source was not running during the tests. Measurements from the next representative sensor in the experimental hall are used.
Temperature	22.0 °C ± 0.1 °C	During irradiation and first annealing (24 h)
Temperature	100.0 ± 3.0 °C	During second annealing (168 h)

Table 8: HDR: Environmental variables during irradiation

Figure 10: HDR: Environment variables during irradiation. Monitoring of the humidity at the source was not running during the tests. Measurements from the next representative sensor in the experimental hall are displayed.





5 Measurement parameters

The measurement of the electrical parameters was done by Fraunhofer INT in accordance with the measurements standards and test methods of ESA, MIL and IEC.

The test plan based on the ESA Basic Specification No. 22900 [3] in general and the irradiation test plan [5] in particular.

Parameters listed in the following Table 9 were measured before and after each irradiation step and each annealing step.

In two cases during the HDR test (seeTable 6) the ESCC22900 requirement of 2 hours between stop of radiation and the start of the next step were not fulfilled.

5.1 Measurement parameters

No.	Characteristics	Symbol	MIL-STD-750 Test Method	Test Conditions					
1	Collector-Emitter Breakdown Voltage	V _{(BR)CEO} I _C @- 100V	3011, Note 2	$I_c = -100$ mA, Bias Condition D, Note 1					
2	Collector-Emitter	I _{CEO}	3041	$V_{CE} = -50 V$, Bias Condition D					
3	Cut-off Current		5011	V_{CE} = -100 V, V_{BE} = 1.5 V, Bias Condition A					
4	Emitter-Base Cutoff Current	I _{ebo}	3061	$V_{EB} = -5 V$, Bias Condition D					
5	Collector-Emitter Saturation Voltage	V _{CE(sat)}	3071	I _C = 12A, I _B = -120 mA, Notes 1					
6	Base-Emitter Saturation Voltage	V _{BE(sat)}	3066	$I_c = -12 \text{ A}$, $I_B = -120 \text{ mA}$, Test Condition A, Notes 1					
7	Forward Current	h _{FE1}	3076	V _{CE} = -3 V, I _C = -6 A, Notes 1					
8	Transfer Ratio	h _{FE2}	2270	$V_{CE} = -3V$, $I_{C} = -12$ A, Notes 1					

 Table 9: Measurement parameters. Based on [4], taken from [5]

Note 1: As discussed with the technical officer, pulse widths were increased to 1 ms while maintaining < 2% duty cycle

Note 2: The following deviation from Test method 3011 was implemented:

- V_{CE} was increased until either (whatever criteria is met first)
 a) the specified test current is achieved
 or b) the allowed max. rating of V_{CE} (identical with the min. Limit of V_{(Br)CEO}) is applied
- If case b) is met then the device is automatically acceptable according to the purpose and acceptance criteria of Test Method 3011, which only gives a lower limit for V_{(BR)CEO}.



In this case, $I_C @ V_{CE} = -100$ V is recorded, which should give some information about parameter drifts.

- If case a) is met, the device fails the test, as the test current is achieved for $V_{CE} < V_{(Br)CEO min}$
- The same applies likewise for $V_{BR(CBO)}$ or $V_{BR(EBO)}$

5.2 Measurement equipment

Table 10: Measurement equipment


Equipment	Manufacturer	Model	INT-Code	Calibr. due Measureme		
System Source-Meter	Keithley	2636B	E-SMU-010	01/2018	V _{(Br)CEO} , V _{(BR)CBO} , V _{(BR)EBO} , I _{CBO} , I _{EBO}	
High Power System Source- Meter	Keithley	2657A	E-SMU-008	11/2017	$\begin{array}{l} V_{\text{CE(sat)},} \; V_{\text{BE(sat)},} \; h_{\text{FE1},} \\ h_{\text{FE2},} \; h_{\text{FE3}} \end{array}$	
Test Fixture	Keithley	8010	E-SPAT-004		all	

Figure 11: Measurement equipment/setup





Figure 12: Test setup: SMUs



5.3 Measurement procedures

Procedures according to the MIL test methods given in Table 9 and Notes 1+2.

Measurements were programmed using the software Keithley ASC Basic allowing timed operation of the SMUs during pulses (e.g. using a fixed delay between pulse rise and parameter readout times).

5.4 Environmental variables

All measurement and annealing steps were done in air. The samples are measured in a lightproof measuring-case. The parameters of the humidity and the temperature during the tests in the ESD area are given in the following table and figure.



table TT. EDR. Environment valuables daming measurements											
Test cond.			-	Anne	Annealing						
	0	9.71	21.20	32.64	45.69	100.96	150.42	204.41	24h @ RT	68h @ 100°(
Temperature [°C]	23.1	22.9	22.6	22.9	23.5	22.2	28.3	23.4	23.9	22.7	
Humidity [%]	51.5	47.6	46.8	43.5	44.5	43.2	31.4	56.2	41.9	48.6	

Table 11: LDR: Environment variables during measurements



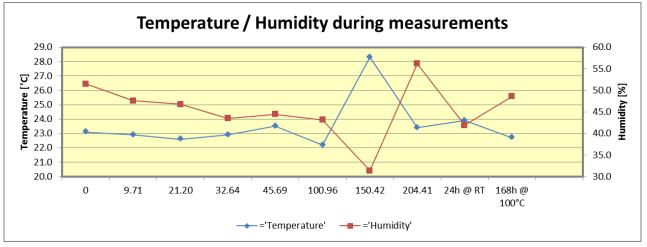
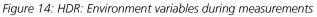
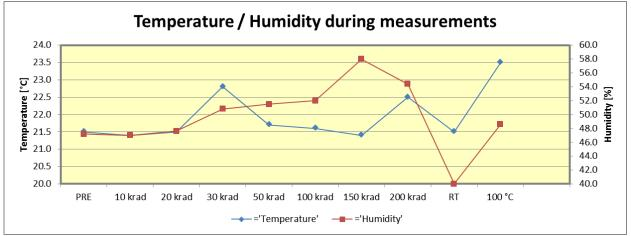


Table 12: HDR: Environment variables during measurements

Test cond.		Total Dose [krad (Si)]									
	PRE	PRE 10 krad 20 krad 30 krad 50 krad 100 krad 150 krad 200 krad									
Temperature [°C]	21.5	21.4	21.5	22.8	21.7	21.6	21.4	22.5	21.5	23.5	
Humidity [%]	47.2	47.0	47.6	50.8	51.5	52.0	58.0	54.4	40.0	48.6	







6 Enhancement Factor Calculation

The ELDRS enhancement factor is calculated as the fraction of the parameter shift at low dose rate and at high dose rate with respect to the pre-irradiation values:

 $EF(Dose) = \frac{\Delta(para(LDR, Dose))}{\Delta(para(HDR, Dose))}$

with

 Δ (para (TEST, Dose)) = para(TEST, Dose) - para(TEST, 0 krad)

This factor is calculated for each individual parameter, dose step and bias mode.

In the recent ESCC 22900 [3], a part is considered ELDRS sensitive if that factor is greater than 1.5 on the median value of the most sensitive measured parameter. According to test method 1019.9 from MIL-STD-883K [6], the calculation of the enhancement factor is only applicable if the respective parameter is beyond the datasheet specifications and changes are not within experimental errors.

When adapting the criteria from MIL-STD-883K, no enhancement satisfying these criteria is found, mostly due to all parameters being within specification.



7 Results LDR

7.1 Overview: Pass/Fail

Pass/Fail					Total Dose	[krad (Si)]				Annealing	
		0	9.71	21.20	32.64	45.69	100.96	150.42	204.41	24h @ RT	68h @ 100°
Vbr_CEO	On Off										
I_Vbr_CEO	On Off										
I_CEO	On Off										
I_EBO	On Off										
V_CE_SAT	On Off										
V_BE_SAT	On Off										
HFE_1	On Off		5 5								
HFE_2	On Off										
I_CEX	On Off										

Comment:

• Data of hfe1 at the 9.71 krad(Si) was unreadable but within limits.



7.2 Collector-emitter breakdown voltage

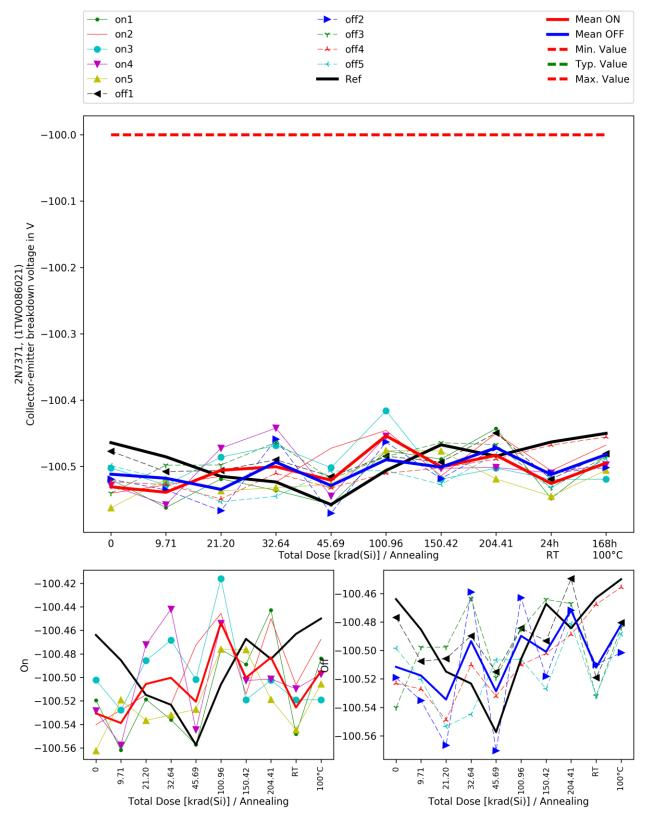
Collector-emitter breakdown voltage Vbr_CEO in V Limit: x < -100.0

ON-Mode				Annealing						
	0	9.71	21.20	32.64	45.69	100.96	150.42	204.41	24h @ RT	68h @ 100°(
on1	-100.5E+0	-100.6E+0	-100.5E+0	-100.5E+0	-100.6E+0	-100.5E+0	-100.5E+0	-100.4E+0	-100.5E+0	-100.5E+0
on2	-100.5E+0	-100.5E+0	-100.5E+0	-100.5E+0	-100.5E+0	-100.4E+0	-100.5E+0	-100.5E+0	-100.5E+0	-100.5E+0
on3	-100.5E+0	-100.5E+0	-100.5E+0	-100.5E+0	-100.5E+0	-100.4E+0	-100.5E+0	-100.5E+0	-100.5E+0	-100.5E+0
on4	-100.5E+0	-100.6E+0	-100.5E+0	-100.4E+0	-100.5E+0	-100.5E+0	-100.5E+0	-100.5E+0	-100.5E+0	-100.5E+0
on5	-100.6E+0	-100.5E+0								
Radiation-Mean ON	-100.5E+0									
Standarddeviation	22.5E-3	19.4E-3	26.1E-3	42.5E-3	34.0E-3	24.9E-3	17.7E-3	34.3E-3	19.6E-3	19.8E-3
Mean + kσ	-100.5E+0	-100.5E+0	-100.4E+0	-100.4E+0	-100.4E+0	-100.4E+0	-100.5E+0	-100.4E+0	-100.5E+0	-100.4E+0
Mean - kơ	-100.6E+0	-100.6E+0	-100.6E+0	-100.6E+0	-100.6E+0	-100.5E+0	-100.5E+0	-100.6E+0	-100.6E+0	-100.5E+0
OFF-Mode			Anne	aling						
	0	9.71	21.20	32.64	45.69	100.96	150.42	204.41	24h @ RT	68h @ 100°(

	0	9.71	21.20	32.64	45.69	100.96	150.42	204.41	24h @ RT	68h @ 100°(
off1	-100.5E+0	-100.5E+0	-100.5E+0	-100.5E+0	-100.5E+0	-100.5E+0	-100.5E+0	-100.4E+0	-100.5E+0	-100.5E+0
off2	-100.5E+0	-100.5E+0	-100.6E+0	-100.5E+0	-100.6E+0	-100.5E+0	-100.5E+0	-100.5E+0	-100.5E+0	-100.5E+0
off3	-100.5E+0	-100.5E+0	-100.5E+0	-100.5E+0	-100.5E+0	-100.5E+0	-100.5E+0	-100.5E+0	-100.5E+0	-100.5E+0
off4	-100.5E+0	-100.5E+0	-100.5E+0	-100.5E+0	-100.5E+0	-100.5E+0	-100.5E+0	-100.5E+0	-100.5E+0	-100.5E+0
off5	-100.5E+0	-100.5E+0	-100.6E+0	-100.5E+0	-100.5E+0	-100.5E+0	-100.5E+0	-100.5E+0	-100.5E+0	-100.5E+0
Radiation-Mean OFF	-100.5E+0	-100.5E+0	-100.5E+0	-100.5E+0	-100.5E+0	-100.5E+0	-100.5E+0	-100.5E+0	-100.5E+0	-100.5E+0
Standarddeviation	24.4E-3	15.0E-3	30.7E-3	35.4E-3	25.1E-3	19.0E-3	24.4E-3	15.0E-3	26.5E-3	16.8E-3
Mean + kσ	-100.4E+0	-100.5E+0	-100.5E+0	-100.4E+0	-100.5E+0	-100.4E+0	-100.4E+0	-100.4E+0	-100.4E+0	-100.4E+0
Mean - ko	-100.6E+0	-100.6E+0	-100.6E+0	-100.6E+0	-100.6E+0	-100.5E+0	-100.6E+0	-100.5E+0	-100.6E+0	-100.5E+0
Reference				Total Dose	[krad (Si)]				Anne	aling
	0	9.71	21.20	32.64	45.69	100.96	150.42	204.41	24h @ RT	68h @ 100°(
Ref1	-100.5E+0	-100.5E+0	-100.5E+0	-100.5E+0	-100.6E+0	-100.5E+0	-100.5E+0	-100.5E+0	-100.5E+0	-100.5E+0
Max. Value	-100.0E+0	-100.0E+0	-100.0E+0	-100.0E+0	-100.0E+0	-100.0E+0	-100.0E+0	-100.0E+0	-100.0E+0	-100.0E+0

2N7371 Date-/Lotcode: 1TWO086021





Author: Michael Steffens Report 016/2017 Version 1.0



7.3 ICE @ (-100 V)

ICE @ (-100 V) I_Vbr_CEO in A Limit: -0.1 < x

Min. Value

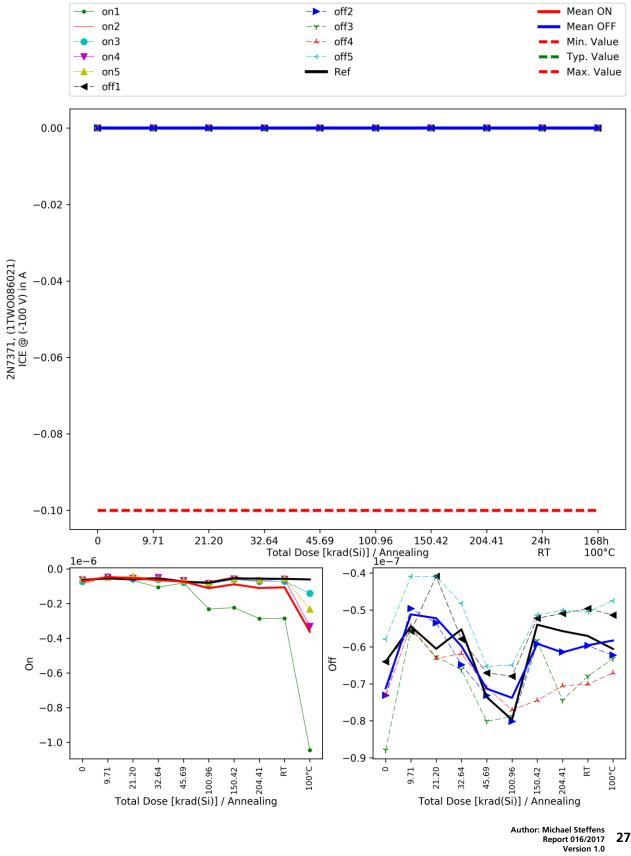
2N7371
Date-/Lotcode: 1TWO086021

ON-Mode				Total Dose	[krad (Si)]				Annealing	
	0	9.71	21.20	32.64	45.69	100.96	150.42	204.41	24h @ RT	68h @ 100°(
on1	-72.7E-9	-51.8E-9	-67.0E-9	-105.3E-9	-80.7E-9	-231.6E-9	-222.9E-9	-286.4E-9	-285.9E-9	-1.0E-6
on2	-85.8E-9	-42.7E-9	-48.3E-9	-49.2E-9	-70.5E-9	-73.6E-9	-44.9E-9	-61.0E-9	-60.1E-9	-64.4E-9
on3	-72.7E-9	-43.5E-9	-57.0E-9	-61.8E-9	-78.3E-9	-86.2E-9	-60.5E-9	-72.7E-9	-71.4E-9	-140.6E-9
on4	-63.6E-9	-47.5E-9	-53.1E-9	-48.8E-9	-67.0E-9	-83.2E-9	-57.9E-9	-68.8E-9	-58.4E-9	-330.4E-9
on5	-57.9E-9	-46.6E-9	-42.7E-9	-56.6E-9	-66.2E-9	-79.2E-9	-55.7E-9	-61.4E-9	-54.0E-9	-232.1E-9
Radiation-Mean ON	-70.5E-9	-46.4E-9	-53.6E-9	-64.3E-9	-72.6E-9	-110.8E-9	-88.4E-9	-110.1E-9	-106.0E-9	-362.6E-9
Standarddeviation	10.6E-9	3.6E-9	9.2E-9	23.5E-9	6.6E-9	67.7E-9	75.4E-9	98.7E-9	100.8E-9	394.4E-9
Mean + kσ	-41.4E-9	-36.5E-9	-28.4E-9	227.5E-12	-54.4E-9	75.0E-9	118.4E-9	160.6E-9	170.5E-9	719.0E-9
Mean - kơ	-99.6E-9	-56.3E-9	-78.9E-9	-128.9E-9	-90.7E-9	-296.5E-9	-295.2E-9	-380.7E-9	-382.4E-9	-1.4E-6
OFF-Mode	Total Dose [krad (Si)]									aling
	0	9.71	21.20	32.64	45.69	100.96	150.42	204.41	24h @ RT	68h @ 100°(
off1	-64.0E-9	-55.7E-9	-40.9E-9	-57.9E-9	-67.0E-9	-67.9E-9	-52.2E-9	-51.0E-9	-49.6E-9	-51.4E-9
off2	-73.1E-9	-49.6E-9	-53.5E-9	-64.8E-9	-73.1E-9	-80.2E-9	-59.2E-9	-61.4E-9	-59.7E-9	-62.3E-9
off3	-87.9E-9	-55.3E-9	-62.7E-9	-66.2E-9	-80.1E-9	-78.8E-9	-58.3E-9	-74.5E-9	-67.9E-9	-63.1E-9
off4	-73.1E-9	-54.4E-9	-63.1E-9	-61.8E-9	-71.0E-9	-77.1E-9	-74.5E-9	-70.6E-9	-70.1E-9	-67.1E-9
off5	-57.9E-9	-40.9E-9	-40.9E-9	-48.3E-9	-65.3E-9	-64.9E-9	-51.4E-9	-50.1E-9	-50.5E-9	-47.5E-9
Radiation-Mean OFF	-71.2E-9	-51.2E-9	-52.2E-9	-59.8E-9	-71.3E-9	-73.8E-9	-59.1E-9	-61.5E-9	-59.6E-9	-58.3E-9
Standarddeviation	11.4E-9	6.2E-9	11.0E-9	7.2E-9	5.8E-9	6.9E-9	9.3E-9	11.1E-9	9.5E-9	8.4E-9
Mean + kơ	-40.1E-9	-34.1E-9	-22.0E-9	-40.1E-9	-55.3E-9	-54.9E-9	-33.8E-9	-31.1E-9	-33.5E-9	-35.3E-9
Mean - kơ	-102.4E-9	-68.3E-9	-82.4E-9	-79.5E-9	-87.3E-9	-92.7E-9	-84.5E-9	-91.9E-9	-85.6E-9	-81.2E-9
Reference	Total Dose [krad (Si)]								Anne	aling
	0	9.71	21.20	32.64	45.69	100.96	150.42	204.41	24h @ RT	68h @ 100°(
Ref1	-64.0E-9	-54.4E-9	-60.5E-9	-55.3E-9	-73.6E-9	-79.7E-9	-54.0E-9	-55.7E-9	-57.0E-9	-60.5E-9

-100.0E-3 -100.0E-3 -100.0E-3 -100.0E-3 -100.0E-3 -100.0E-3 -100.0E-3

-100.0E-3 -100.0E-3







7.4 Collector-Emitter cut-off current (VBE = 0)

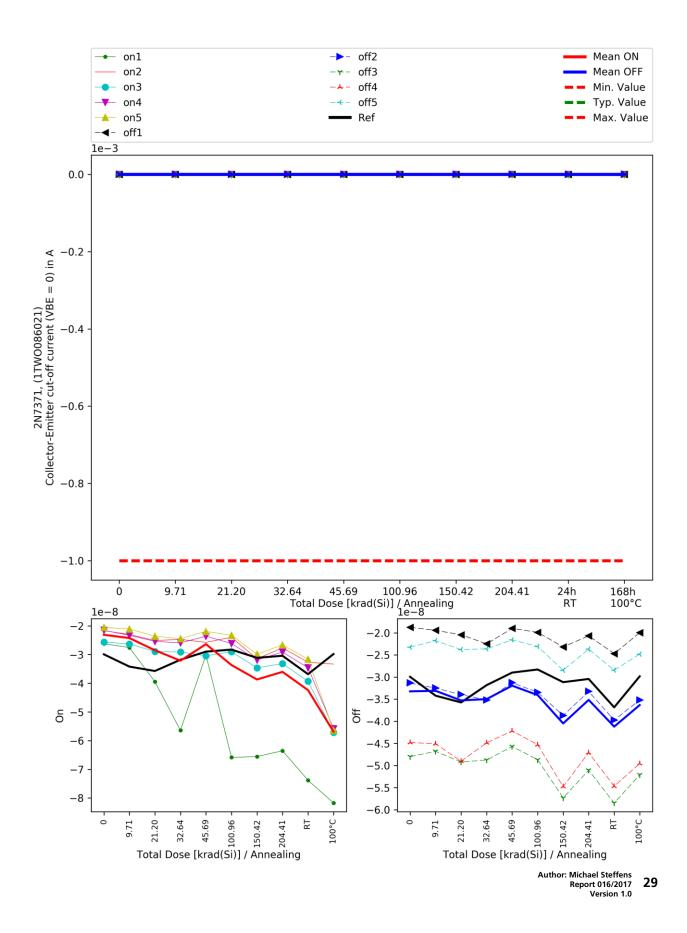
Collector-Emitter cut-off current (VBE = 0) I_CEO in A

Limit: -0.001 < x

2N7371 Date-/Lotcode: 1TWO086021

ON-Mode				Total Dose	[krad (Si)]				Anne	aling
	0	9.71	21.20	32.64	45.69	100.96	150.42	204.41	24h @ RT	68h @ 100°(
on1	-26.2E-9	-27.6E-9	-39.5E-9	-56.4E-9	-30.2E-9	-65.8E-9	-65.6E-9	-63.5E-9	-73.8E-9	-81.7E-9
on2	-21.7E-9	-23.0E-9	-25.1E-9	-24.7E-9	-25.8E-9	-24.0E-9	-31.5E-9	-27.7E-9	-32.7E-9	-33.3E-9
on3	-25.6E-9	-26.3E-9	-28.9E-9	-29.1E-9	-30.4E-9	-29.0E-9	-34.6E-9	-33.2E-9	-39.3E-9	-57.2E-9
on4	-21.6E-9	-23.3E-9	-25.4E-9	-25.9E-9	-23.6E-9	-26.1E-9	-31.9E-9	-29.1E-9	-34.6E-9	-55.8E-9
on5	-20.5E-9	-21.1E-9	-23.6E-9	-24.5E-9	-21.9E-9	-23.3E-9	-29.9E-9	-26.7E-9	-31.6E-9	-56.4E-9
Radiation-Mean ON	-23.1E-9	-24.3E-9	-28.5E-9	-32.1E-9	-26.4E-9	-33.7E-9	-38.7E-9	-36.0E-9	-42.4E-9	-56.9E-9
Standarddeviation	2.6E-9	2.6E-9	6.4E-9	13.7E-9	3.8E-9	18.1E-9	15.1E-9	15.6E-9	17.8E-9	17.1E-9
Mean + kơ	-16.0E-9	-17.0E-9	-10.9E-9	5.4E-9	-15.9E-9	16.0E-9	2.7E-9	6.7E-9	6.4E-9	-9.9E-9
Mean - kơ	-30.3E-9	-31.5E-9	-46.1E-9	-69.7E-9	-36.9E-9	-83.4E-9	-80.1E-9	-78.7E-9	-91.2E-9	-103.8E-9
OFF-Mode	Total Dose [krad (Si)]									aling
	0	9.71	21.20	32.64	45.69	100.96	150.42	204.41	24h @ RT	68h @ 100°(
off1	-18.8E-9	-19.4E-9	-20.4E-9	-22.5E-9	-19.0E-9	-19.9E-9	-23.2E-9	-20.7E-9	-24.7E-9	-20.0E-9
off2	-31.3E-9	-32.5E-9	-34.0E-9	-35.2E-9	-31.3E-9	-33.4E-9	-38.7E-9	-33.3E-9	-39.7E-9	-35.2E-9
off3	-48.0E-9	-46.8E-9	-49.2E-9	-48.8E-9	-45.7E-9	-48.7E-9	-57.3E-9	-51.1E-9	-58.5E-9	-52.1E-9
off4	-44.8E-9	-45.1E-9	-49.0E-9	-44.9E-9	-42.2E-9	-45.3E-9	-54.8E-9	-47.1E-9	-54.7E-9	-49.6E-9
off5	-23.2E-9	-21.8E-9	-23.8E-9	-23.6E-9	-21.6E-9	-23.1E-9	-28.5E-9	-23.7E-9	-28.4E-9	-24.8E-9
Radiation-Mean OFF	-33.2E-9	-33.1E-9	-35.3E-9	-35.0E-9	-31.9E-9	-34.1E-9	-40.5E-9	-35.2E-9	-41.2E-9	-36.3E-9
Standarddeviation	12.9E-9	12.7E-9	13.6E-9	12.0E-9	11.9E-9	12.9E-9	15.3E-9	13.6E-9	15.1E-9	14.4E-9
Mean + kơ	2.1E-9	1.8E-9	1.9E-9	-2.2E-9	783.0E-12	1.2E-9	1.5E-9	2.2E-9	327.2E-12	3.1E-9
Mean - kơ	-68.6E-9	-68.0E-9	-72.5E-9	-67.8E-9	-64.7E-9	-69.3E-9	-82.4E-9	-72.5E-9	-82.7E-9	-75.7E-9
Reference	Total Dose [krad (Si)]									aling
	0	9.71	21.20	32.64	45.69	100.96	150.42	204.41	24h @ RT	68h @ 100°(
Ref1	-29.9E-9	-34.2E-9	-35.7E-9	-31.8E-9	-29.0E-9	-28.3E-9	-31.1E-9	-30.4E-9	-36.8E-9	-29.8E-9
Min. Value	-1.0E-3	-1.0E-3	-1.0E-3	-1.0E-3	-1.0E-3	-1.0E-3	-1.0E-3	-1.0E-3	-1.0E-3	-1.0E-3







7.5 Emitter-Base cut-off current

Emitter-Base cut-off current I_EBO in A

Min. Value

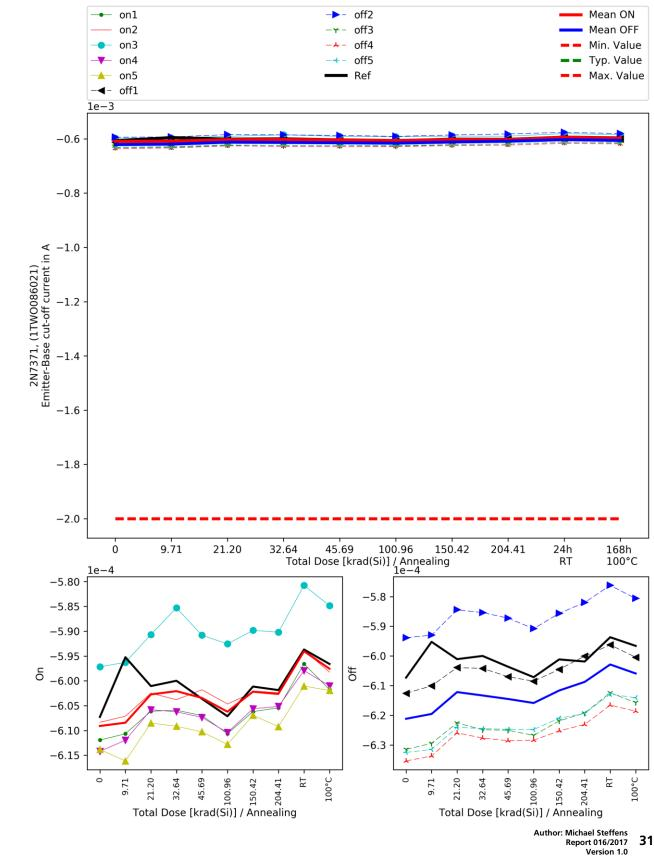
-2.0E-3

Limit: -0.002 < x

ON-Mode				Annealing						
	0	9.71	21.20	32.64	45.69	100.96	150.42	204.41	24h @ RT	68h @ 100°(
on1	-611.9E-6	-610.7E-6	-606.1E-6	-605.9E-6	-607.0E-6	-610.6E-6	-606.2E-6	-605.4E-6	-596.6E-6	-601.8E-6
on2	-608.4E-6	-607.1E-6	-602.5E-6	-603.8E-6	-601.8E-6	-604.7E-6	-602.3E-6	-602.8E-6	-593.8E-6	-598.2E-6
on3	-597.2E-6	-596.3E-6	-590.7E-6	-585.3E-6	-590.8E-6	-592.6E-6	-589.8E-6	-590.2E-6	-580.8E-6	-584.8E-6
on4	-614.2E-6	-612.0E-6	-605.8E-6	-606.2E-6	-607.4E-6	-610.4E-6	-605.6E-6	-605.2E-6	-597.9E-6	-601.0E-6
on5	-613.8E-6	-616.1E-6	-608.5E-6	-609.1E-6	-610.3E-6	-612.8E-6	-606.9E-6	-609.2E-6	-601.1E-6	-601.9E-6
Radiation-Mean ON	-609.1E-6	-608.4E-6	-602.7E-6	-602.1E-6	-603.4E-6	-606.2E-6	-602.2E-6	-602.6E-6	-594.0E-6	-597.6E-6
Standarddeviation	7.1E-6	7.5E-6	7.1E-6	9.6E-6	7.7E-6	8.2E-6	7.1E-6	7.3E-6	7.9E-6	7.3E-6
Mean + kơ	-589.7E-6	-587.8E-6	-583.3E-6	-575.8E-6	-582.3E-6	-583.7E-6	-582.6E-6	-582.6E-6	-572.5E-6	-577.7E-6
Mean - ko	-628.4E-6	-629.1E-6	-622.1E-6	-628.3E-6	-624.6E-6	-628.7E-6	-621.7E-6	-622.6E-6	-615.6E-6	-617.5E-6
OFF-Mode		Annealing								
	0	9.71	21.20	32.64	45.69	100.96	150.42	204.41	24h @ RT	68h @ 100°(
off1	-612.6E-6	-610.0E-6	-603.9E-6	-604.2E-6	-607.0E-6	-608.5E-6	-604.5E-6	-600.1E-6	-596.3E-6	-600.4E-6
off2	-593.9E-6	-593.0E-6	-584.5E-6	-585.4E-6	-587.3E-6	-590.8E-6	-585.6E-6	-582.0E-6	-576.2E-6	-580.6E-6
off3	-631.5E-6	-629.4E-6	-622.5E-6	-624.8E-6	-625.0E-6	-626.7E-6	-621.9E-6	-619.2E-6	-612.4E-6	-615.7E-6
off4	-635.3E-6	-633.7E-6	-625.9E-6	-627.6E-6	-628.5E-6	-628.3E-6	-625.2E-6	-623.0E-6	-616.6E-6	-618.6E-6
off5	-632.5E-6	-631.5E-6	-624.0E-6	-624.4E-6	-624.7E-6	-624.8E-6	-620.9E-6	-619.3E-6	-612.9E-6	-614.1E-6
Radiation-Mean OFF	-621.1E-6	-619.5E-6	-612.2E-6	-613.3E-6	-614.5E-6	-615.8E-6	-611.6E-6	-608.7E-6	-602.9E-6	-605.9E-6
Standarddeviation	17.7E-6	17.6E-6	17.8E-6	18.2E-6	17.4E-6	16.1E-6	16.6E-6	17.4E-6	16.8E-6	15.7E-6
Mean + kơ	-572.6E-6	-571.3E-6	-563.2E-6	-563.4E-6	-566.8E-6	-571.7E-6	-566.1E-6	-560.9E-6	-556.7E-6	-562.7E-6
Mean - kơ	-669.7E-6	-667.7E-6	-661.1E-6	-663.2E-6	-662.1E-6	-660.0E-6	-657.1E-6	-656.6E-6	-649.0E-6	-649.1E-6
Reference	Total Dose [krad (Si)]									aling
	0	9.71	21.20	32.64	45.69	100.96	150.42	204.41	24h @ RT	68h @ 100°(
Ref1	-607.3E-6	-595.2E-6	-601.1E-6	-600.0E-6	-603.6E-6	-607.1E-6	-601.2E-6	-601.9E-6	-593.7E-6	-596.6E-6

2N7371 Date-/Lotcode: 1TWO086021







2N7371

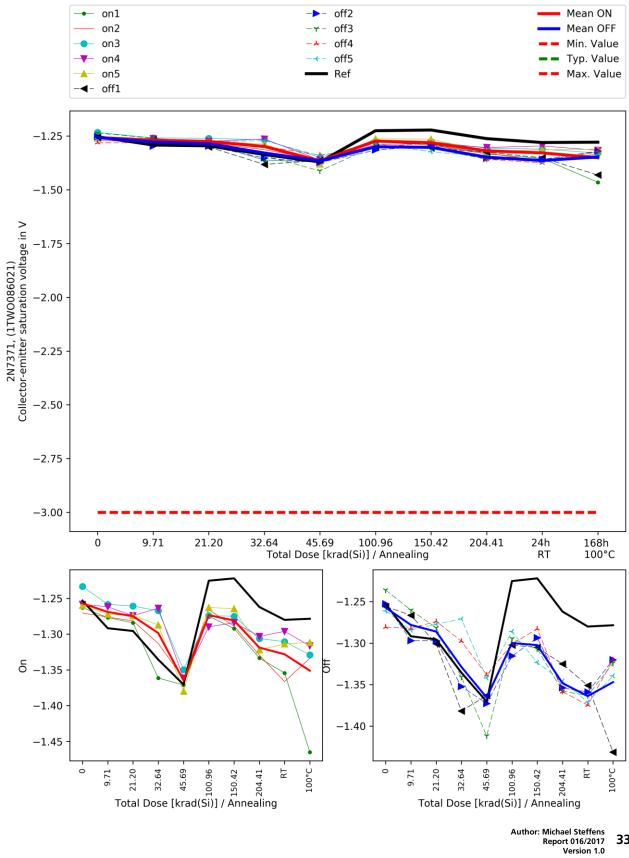
Date-/Lotcode: 1TWO086021

7.6 Collector-emitter saturation voltage

Collector-emitter saturation voltage V_CE_SAT in V Limit: -3.0 < x

ON-Mode	Total Dose [krad (Si)]									Annealing		
	0	9.71	21.20	32.64	45.69	100.96	150.42	204.41	24h @ RT	68h @ 100°(
on1	-1.3E+0	-1.3E+0	-1.3E+0	-1.4E+0	-1.4E+0	-1.3E+0	-1.3E+0	-1.3E+0	-1.4E+0	-1.5E+0		
on2	-1.3E+0	-1.3E+0	-1.3E+0	-1.3E+0	-1.4E+0	-1.3E+0	-1.3E+0	-1.3E+0	-1.4E+0	-1.3E+0		
on3	-1.2E+0	-1.3E+0	-1.3E+0									
on4	-1.3E+0	-1.3E+0	-1.3E+0	-1.3E+0	-1.4E+0	-1.3E+0	-1.3E+0	-1.3E+0	-1.3E+0	-1.3E+0		
on5	-1.3E+0	-1.3E+0	-1.3E+0	-1.3E+0	-1.4E+0	-1.3E+0	-1.3E+0	-1.3E+0	-1.3E+0	-1.3E+0		
Radiation-Mean ON	-1.3E+0	-1.3E+0	-1.3E+0	-1.3E+0	-1.4E+0	-1.3E+0	-1.3E+0	-1.3E+0	-1.3E+0	-1.4E+0		
Standarddeviation	14.1E-3	8.5E-3	9.1E-3	40.3E-3	11.2E-3	10.5E-3	11.2E-3	13.6E-3	30.4E-3	64.4E-3		
Mean + kσ	-1.2E+0	-1.2E+0	-1.3E+0	-1.2E+0	-1.3E+0	-1.2E+0	-1.3E+0	-1.3E+0	-1.2E+0	-1.2E+0		
Mean - kơ	-1.3E+0	-1.3E+0	-1.3E+0	-1.4E+0	-1.4E+0	-1.3E+0	-1.3E+0	-1.4E+0	-1.4E+0	-1.5E+0		
OFF-Mode	Total Dose [krad (Si)]									aling		
	0	9.71	21.20	32.64	45.69	100.96	150.42	204.41	24h @ RT	68h @ 100°(
off1	-1.3E+0	-1.3E+0	-1.3E+0	-1.4E+0	-1.4E+0	-1.3E+0	-1.3E+0	-1.3E+0	-1.4E+0	-1.4E+0		
off2	-1.3E+0	-1.3E+0	-1.3E+0	-1.4E+0	-1.4E+0	-1.3E+0	-1.3E+0	-1.4E+0	-1.4E+0	-1.3E+0		
off3	-1.2E+0	-1.3E+0	-1.3E+0	-1.3E+0	-1.4E+0	-1.3E+0	-1.3E+0	-1.4E+0	-1.4E+0	-1.3E+0		
off4	-1.3E+0	-1.3E+0	-1.3E+0	-1.3E+0	-1.3E+0	-1.3E+0	-1.3E+0	-1.4E+0	-1.4E+0	-1.3E+0		
off5	-1.3E+0	-1.3E+0	-1.3E+0	-1.3E+0	-1.3E+0	-1.3E+0	-1.3E+0	-1.3E+0	-1.4E+0	-1.3E+0		
Radiation-Mean OFF	-1.3E+0	-1.3E+0	-1.3E+0	-1.3E+0	-1.4E+0	-1.3E+0	-1.3E+0	-1.3E+0	-1.4E+0	-1.3E+0		
Standarddeviation	16.1E-3	14.8E-3	12.2E-3	44.2E-3	29.5E-3	11.0E-3	15.3E-3	13.8E-3	9.5E-3	47.8E-3		
Mean + kσ	-1.2E+0	-1.2E+0	-1.3E+0	-1.2E+0	-1.3E+0	-1.3E+0	-1.3E+0	-1.3E+0	-1.3E+0	-1.2E+0		
Mean - kơ	-1.3E+0	-1.3E+0	-1.3E+0	-1.5E+0	-1.4E+0	-1.3E+0	-1.3E+0	-1.4E+0	-1.4E+0	-1.5E+0		
Reference	Total Dose [krad (Si)]									aling		
	0	9.71	21.20	32.64	45.69	100.96	150.42	204.41	24h @ RT	68h @ 100°(
Ref1	-1.3E+0	-1.3E+0	-1.3E+0	-1.3E+0	-1.4E+0	-1.2E+0	-1.2E+0	-1.3E+0	-1.3E+0	-1.3E+0		
Min. Value	-3.0E+0	-3.0E+0	-3.0E+0	-3.0E+0	-3.0E+0	-3.0E+0	-3.0E+0	-3.0E+0	-3.0E+0	-3.0E+0		





33

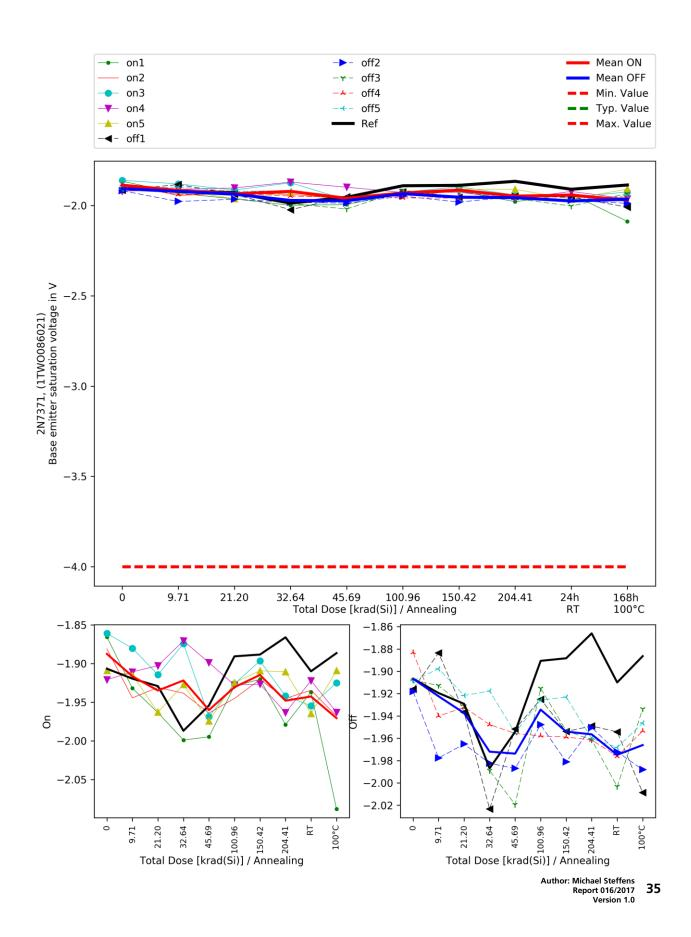


7.7 Base emitter saturation voltage

Base emitter saturation voltage V_BE_SAT in V Limit: -4.0 < x 2N7371 Date-/Lotcode: 1TWO086021

ON-Mode				Total Dose	[krad (Si)]				Anne	aling	
	0	9.71	21.20	32.64	45.69	100.96	150.42	204.41	24h @ RT	68h @ 100°(
on1	-1.9E+0	-1.9E+0	-2.0E+0	-2.0E+0	-2.0E+0	-1.9E+0	-1.9E+0	-2.0E+0	-1.9E+0	-2.1E+0	
on2	-1.9E+0	-1.9E+0	-1.9E+0	-1.9E+0	-2.0E+0	-1.9E+0	-1.9E+0	-1.9E+0	-1.9E+0	-2.0E+0	
on3	-1.9E+0	-1.9E+0	-1.9E+0	-1.9E+0	-2.0E+0	-1.9E+0	-1.9E+0	-1.9E+0	-2.0E+0	-1.9E+0	
on4	-1.9E+0	-1.9E+0	-1.9E+0	-1.9E+0	-1.9E+0	-1.9E+0	-1.9E+0	-2.0E+0	-1.9E+0	-2.0E+0	
on5	-1.9E+0	-1.9E+0	-2.0E+0	-1.9E+0	-2.0E+0	-1.9E+0	-1.9E+0	-1.9E+0	-2.0E+0	-1.9E+0	
Radiation-Mean ON	-1.9E+0	-1.9E+0	-1.9E+0	-1.9E+0	-2.0E+0	-1.9E+0	-1.9E+0	-1.9E+0	-1.9E+0	-2.0E+0	
Standarddeviation	26.5E-3	24.3E-3	27.7E-3	52.7E-3	36.2E-3	8.3E-3	11.9E-3	25.7E-3	16.9E-3	70.2E-3	
Mean + kσ	-1.8E+0	-1.8E+0	-1.9E+0	-1.8E+0	-1.9E+0	-1.9E+0	-1.9E+0	-1.9E+0	-1.9E+0	-1.8E+0	
Mean - kơ	-2.0E+0	-2.0E+0	-2.0E+0	-2.1E+0	-2.1E+0	-2.0E+0	-1.9E+0	-2.0E+0	-2.0E+0	-2.2E+0	
OFF-Mode	Total Dose [krad (Si)]								Annealing		
	0	9.71	21.20	32.64	45.69	100.96	150.42	204.41	24h @ RT	68h @ 100°(
off1	-1.9E+0	-1.9E+0	-1.9E+0	-2.0E+0	-2.0E+0	-1.9E+0	-2.0E+0	-1.9E+0	-2.0E+0	-2.0E+0	
off2	-1.9E+0	-2.0E+0	-2.0E+0	-2.0E+0	-2.0E+0	-1.9E+0	-2.0E+0	-2.0E+0	-2.0E+0	-2.0E+0	
off3	-1.9E+0	-1.9E+0	-1.9E+0	-2.0E+0	-2.0E+0	-1.9E+0	-2.0E+0	-2.0E+0	-2.0E+0	-1.9E+0	
off4	-1.9E+0	-1.9E+0	-1.9E+0	-1.9E+0	-2.0E+0	-2.0E+0	-2.0E+0	-2.0E+0	-2.0E+0	-2.0E+0	
off5	-1.9E+0	-1.9E+0	-1.9E+0	-1.9E+0	-2.0E+0	-1.9E+0	-1.9E+0	-2.0E+0	-2.0E+0	-1.9E+0	
Radiation-Mean OFF	-1.9E+0	-1.9E+0	-1.9E+0	-2.0E+0	-2.0E+0	-1.9E+0	-2.0E+0	-2.0E+0	-2.0E+0	-2.0E+0	
Standarddeviation	14.0E-3	37.3E-3	16.5E-3	40.5E-3	29.3E-3	17.8E-3	20.7E-3	6.3E-3	17.9E-3	31.2E-3	
Mean + kơ	-1.9E+0	-1.8E+0	-1.9E+0	-1.9E+0	-1.9E+0	-1.9E+0	-1.9E+0	-1.9E+0	-1.9E+0	-1.9E+0	
Mean - kơ	-1.9E+0	-2.0E+0	-2.0E+0	-2.1E+0	-2.1E+0	-2.0E+0	-2.0E+0	-2.0E+0	-2.0E+0	-2.1E+0	
Reference	Total Dose [krad (Si)]								Anne	aling	
	0	9.71	21.20	32.64	45.69	100.96	150.42	204.41	24h @ RT	68h @ 100°(
Ref1	-1.9E+0	-1.9E+0	-1.9E+0	-2.0E+0	-2.0E+0	-1.9E+0	-1.9E+0	-1.9E+0	-1.9E+0	-1.9E+0	
Min. Value	-4.0E+0	-4.0E+0	-4.0E+0	-4.0E+0	-4.0E+0	-4.0E+0	-4.0E+0	-4.0E+0	-4.0E+0	-4.0E+0	







7.8 DC current gain (1)

DC current gain (1) HFE_1

Limit: 1000.0 < x < 18000.0

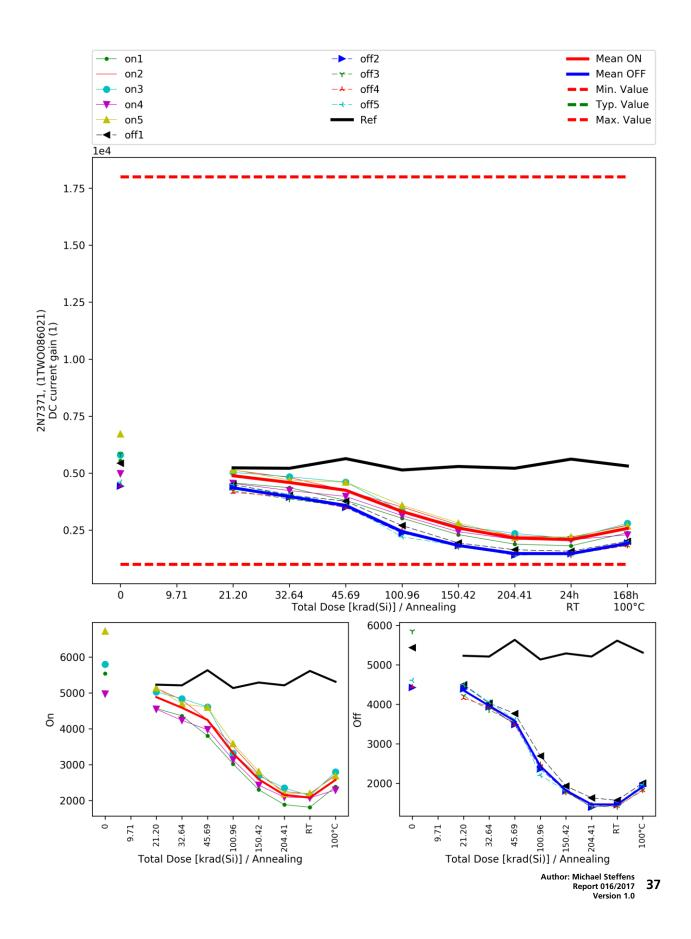
2N7371 Date-/Lotcode: 1TWO086021

ON-Mode				Annealing						
	0	9.71	21.20	32.64	45.69	100.96	150.42	204.41	24h @ RT	68h @ 100°(
on1	5.5E+3		4.6E+3	4.4E+3	3.8E+3	3.0E+3	2.3E+3	1.9E+3	1.8E+3	2.4E+3
on2	6.7E+3		5.1E+3	4.8E+3	4.2E+3	3.5E+3	2.7E+3	2.2E+3	2.2E+3	2.7E+3
on3	5.8E+3		5.0E+3	4.8E+3	4.6E+3	3.3E+3	2.7E+3	2.3E+3	2.1E+3	2.8E+3
on4	5.0E+3		4.5E+3	4.2E+3	4.0E+3	3.1E+3	2.4E+3	2.1E+3	2.1E+3	2.3E+3
on5	6.7E+3		5.1E+3	4.7E+3	4.6E+3	3.6E+3	2.8E+3	2.2E+3	2.2E+3	2.7E+3
Radiation-Mean ON	5.9E+3		4.9E+3	4.6E+3	4.2E+3	3.3E+3	2.6E+3	2.2E+3	2.1E+3	2.6E+3
Standarddeviation	750.8E+0		301.0E+0	274.0E+0	362.6E+0	241.1E+0	217.2E+0	176.9E+0	158.9E+0	222.3E+0
Mean + kσ	8.0E+3	#N/A	5.7E+3	5.3E+3	5.2E+3	4.0E+3	3.2E+3	2.6E+3	2.5E+3	3.2E+3
Mean - ko	3.9E+3	#N/A	4.1E+3	3.8E+3	3.3E+3	2.7E+3	2.0E+3	1.7E+3	1.6E+3	2.0E+3
OFF-Mode	Total Dose [krad (Si)]								Annealing	
	0	9.71	21.20	32.64	45.69	100.96	150.42	204.41	24h @ RT	68h @ 100°(
off1	5.4E+3		4.5E+3	4.0E+3	3.8E+3	2.7E+3	1.9E+3	1.6E+3	1.6E+3	2.0E+3
off2	4.4E+3		4.4E+3	3.9E+3	3.5E+3	2.4E+3	1.8E+3	1.4E+3	1.5E+3	1.9E+3
off3	5.9E+3		4.2E+3	3.9E+3	3.5E+3	2.4E+3	1.8E+3	1.4E+3	1.4E+3	1.8E+3
off4	4.4E+3		4.2E+3	3.9E+3	3.5E+3	2.5E+3	1.8E+3	1.4E+3	1.4E+3	1.8E+3
off5	4.6E+3		4.5E+3	4.1E+3	3.6E+3	2.2E+3	1.8E+3	1.5E+3	1.5E+3	2.0E+3
Radiation-Mean OFF	5.0E+3		4.4E+3	4.0E+3	3.6E+3	2.4E+3	1.8E+3	1.5E+3	1.5E+3	1.9E+3
Standarddeviation	652.3E+0		158.9E+0	81.0E+0	116.1E+0	180.0E+0	63.3E+0	96.0E+0	63.3E+0	81.3E+0
Mean + kσ	6.7E+3	#N/A	4.8E+3	4.2E+3	3.9E+3	2.9E+3	2.0E+3	1.7E+3	1.6E+3	2.1E+3
Mean - kơ	3.2E+3	#N/A	3.9E+3	3.7E+3	3.3E+3	1.9E+3	1.6E+3	1.2E+3	1.3E+3	1.7E+3
Reference				Total Dose	[krad (Si)]				Anne	aling
	0	9.71	21.20	32.64	45.69	100.96	150.42	204.41	24h @ RT	68h @ 100°(
Ref1	4.4E+3		5.2E+3	5.2E+3	5.6E+3	5.1E+3	5.3E+3	5.2E+3	5.6E+3	5.3E+3
Min. Value	1.0E+3	1.0E+3	1.0E+3	1.0E+3	1.0E+3	1.0E+3	1.0E+3	1.0E+3	1.0E+3	1.0E+3
Max. Value	18.0E+3	18.0E+3	18.0E+3	18.0E+3	18.0E+3	18.0E+3	18.0E+3	18.0E+3	18.0E+3	18.0E+3

Comment:

• Data of hfe1 at the 9.71 krad(Si) was unreadable but within limits.







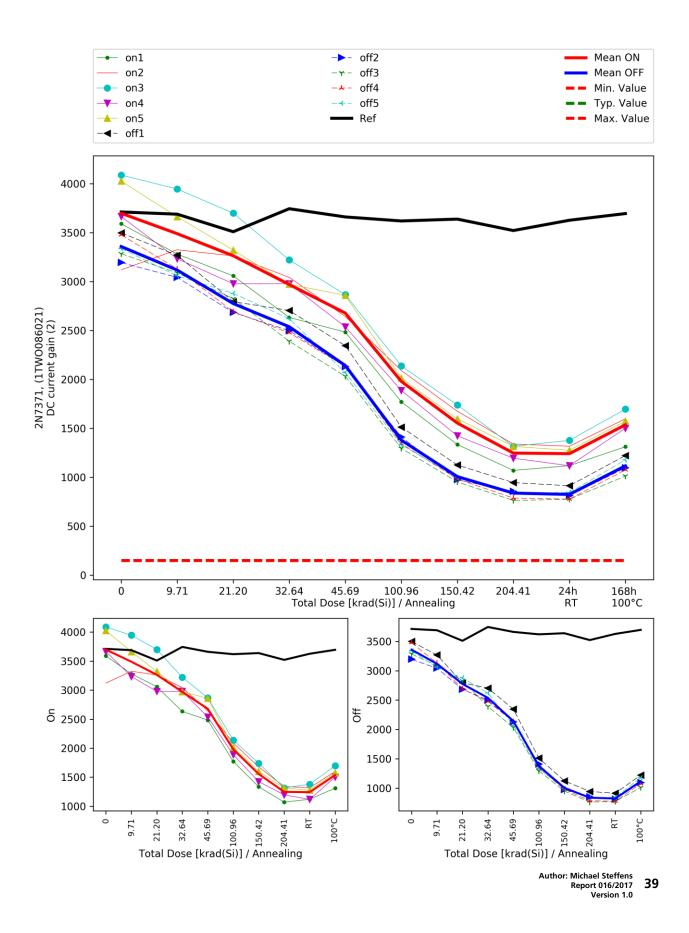
7.9 DC current gain (2)

DC current gain (2) HFE_2 Limit: 150.0 < x

	2N7371
Date-/Lotcode:	1TWO086021

ON-Mode				Total Dose	[krad (Si)]				Anne	aling
	0	9.71	21.20	32.64	45.69	100.96	150.42	204.41	24h @ RT	68h @ 100°(
on1	3.6E+3	3.3E+3	3.1E+3	2.6E+3	2.5E+3	1.8E+3	1.3E+3	1.1E+3	1.1E+3	1.3E+3
on2	3.1E+3	3.3E+3	3.3E+3	3.0E+3	2.6E+3	2.1E+3	1.7E+3	1.3E+3	1.3E+3	1.6E+3
on3	4.1E+3	3.9E+3	3.7E+3	3.2E+3	2.9E+3	2.1E+3	1.7E+3	1.3E+3	1.4E+3	1.7E+3
on4	3.7E+3	3.2E+3	3.0E+3	3.0E+3	2.5E+3	1.9E+3	1.4E+3	1.2E+3	1.1E+3	1.5E+3
on5	4.0E+3	3.7E+3	3.3E+3	3.0E+3	2.9E+3	2.0E+3	1.6E+3	1.3E+3	1.3E+3	1.6E+3
Radiation-Mean ON	3.7E+3	3.5E+3	3.3E+3	3.0E+3	2.7E+3	2.0E+3	1.6E+3	1.2E+3	1.2E+3	1.5E+3
Standarddeviation	389.3E+0	305.8E+0	281.3E+0	213.2E+0	178.5E+0	150.5E+0	170.0E+0	114.0E+0	118.0E+0	143.6E+0
Mean + kσ	4.8E+3	4.3E+3	4.0E+3	3.6E+3	3.2E+3	2.4E+3	2.0E+3	1.6E+3	1.6E+3	1.9E+3
Mean - kơ	2.6E+3	2.7E+3	2.5E+3	2.4E+3	2.2E+3	1.6E+3	1.1E+3	934.3E+0	917.5E+0	1.1E+3
OFF-Mode				Total Dose	[krad (Si)]				Anne	aling
	0	9.71	21.20	32.64	45.69	100.96	150.42	204.41	24h @ RT	68h @ 100°(
off1	3.5E+3	3.3E+3	2.8E+3	2.7E+3	2.3E+3	1.5E+3	1.1E+3	944.9E+0	913.0E+0	1.2E+3
off2	3.2E+3	3.0E+3	2.7E+3	2.5E+3	2.1E+3	1.4E+3	974.0E+0	854.6E+0	812.3E+0	1.1E+3
off3	3.3E+3	3.1E+3	2.8E+3	2.4E+3	2.0E+3	1.3E+3	952.3E+0	762.9E+0	775.5E+0	1.0E+3
off4	3.5E+3	3.1E+3	2.7E+3	2.5E+3	2.1E+3	1.3E+3	982.0E+0	787.2E+0	777.0E+0	1.1E+3
off5	3.3E+3	3.1E+3	2.9E+3	2.6E+3	2.1E+3	1.3E+3	997.9E+0	839.9E+0	843.8E+0	1.2E+3
Radiation-Mean OFF	3.4E+3	3.1E+3	2.8E+3	2.5E+3	2.1E+3	1.4E+3	1.0E+3	837.9E+0	824.3E+0	1.1E+3
Standarddeviation	129.2E+0	90.2E+0	85.3E+0	124.1E+0	121.1E+0	85.5E+0	68.5E+0	70.6E+0	57.1E+0	83.6E+0
Mean + kơ	3.7E+3	3.4E+3	3.0E+3	2.9E+3	2.5E+3	1.6E+3	1.2E+3	1.0E+3	980.8E+0	1.3E+3
Mean - kơ	3.0E+3	2.9E+3	2.5E+3	2.2E+3	1.8E+3	1.1E+3	818.5E+0	644.3E+0	667.9E+0	887.5E+0
Reference				Total Dose	[krad (Si)]				Anne	aling
	0	9.71	21.20	32.64	45.69	100.96	150.42	204.41	24h @ RT	68h @ 100°(
Ref1	3.7E+3	3.7E+3	3.5E+3	3.7E+3	3.7E+3	3.6E+3	3.6E+3	3.5E+3	3.6E+3	3.7E+3
Min. Value	150.0E+0	150.0E+0	150.0E+0	150.0E+0	150.0E+0	150.0E+0	150.0E+0	150.0E+0	150.0E+0	150.0E+0







7.10 Collector-Emitter cut-off current (VBE = 1.5 V)

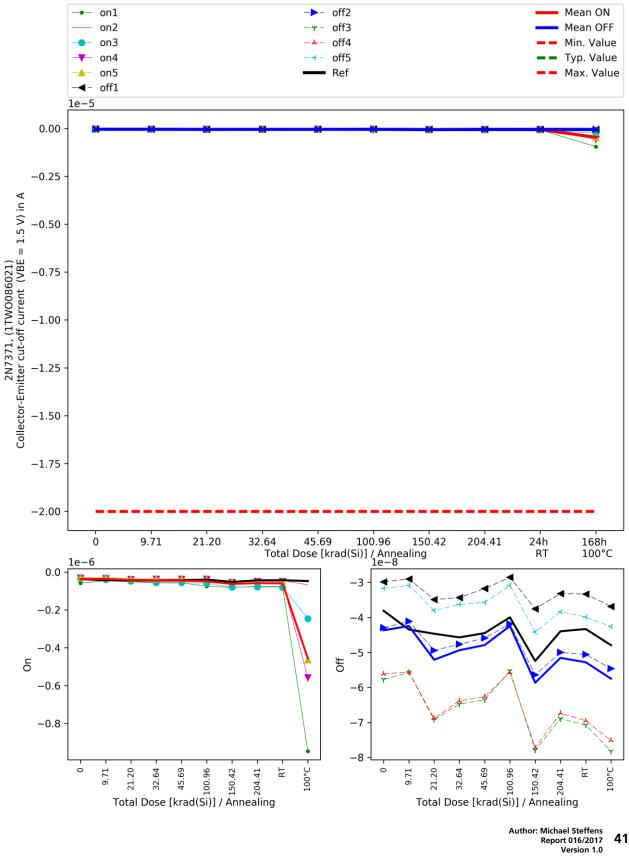
Collector-Emitter cut-off current (VBE = 1.5 V)

I_CEX in A

2N7371 Date-/Lotcode: 1TWO086021

ON-Mode				Total Dose	[krad (Si)]				Anne	aling
	0	9.71	21.20	32.64	45.69	100.96	150.42	204.41	24h @ RT	68h @ 100°(
on1	-58.5E-9	-46.8E-9	-51.8E-9	-57.5E-9	-57.9E-9	-74.7E-9	-82.1E-9	-75.9E-9	-76.2E-9	-945.8E-9
on2	-35.5E-9	-34.2E-9	-38.2E-9	-40.9E-9	-42.1E-9	-36.2E-9	-48.9E-9	-42.7E-9	-44.3E-9	-68.4E-9
on3	-35.8E-9	-40.1E-9	-48.7E-9	-55.7E-9	-55.5E-9	-59.9E-9	-79.6E-9	-79.4E-9	-81.0E-9	-246.1E-9
on4	-32.3E-9	-34.2E-9	-39.1E-9	-39.0E-9	-38.8E-9	-38.6E-9	-54.5E-9	-49.9E-9	-50.4E-9	-558.1E-9
on5	-28.8E-9	-28.5E-9	-35.4E-9	-36.5E-9	-35.6E-9	-37.8E-9	-50.4E-9	-47.4E-9	-47.7E-9	-463.5E-9
Radiation-Mean ON	-38.2E-9	-36.8E-9	-42.6E-9	-45.9E-9	-46.0E-9	-49.4E-9	-63.1E-9	-59.1E-9	-59.9E-9	-456.4E-9
Standarddeviation	11.7E-9	7.0E-9	7.1E-9	9.9E-9	10.1E-9	17.1E-9	16.3E-9	17.2E-9	17.3E-9	333.4E-9
Mean + kσ	-6.1E-9	-17.7E-9	-23.1E-9	-18.7E-9	-18.4E-9	-2.4E-9	-18.3E-9	-11.9E-9	-12.5E-9	457.8E-9
Mean - kơ	-70.3E-9	-55.8E-9	-62.2E-9	-73.1E-9	-73.6E-9	-96.4E-9	-107.9E-9	-106.3E-9	-107.4E-9	-1.4E-6
OFF-Mode				Total Dose	[krad (Si)]				Anne	aling
	0	9.71	21.20	32.64	45.69	100.96	150.42	204.41	24h @ RT	68h @ 100°(
off1	-29.8E-9	-29.0E-9	-34.9E-9	-34.3E-9	-31.7E-9	-28.5E-9	-37.5E-9	-33.2E-9	-33.3E-9	-36.9E-9
off2	-43.0E-9	-41.1E-9	-49.4E-9	-47.7E-9	-45.9E-9	-41.8E-9	-56.4E-9	-50.0E-9	-50.6E-9	-54.6E-9
off3	-57.7E-9	-55.7E-9	-69.2E-9	-64.8E-9	-63.5E-9	-55.3E-9	-78.0E-9	-68.9E-9	-70.8E-9	-78.2E-9
off4	-56.1E-9	-55.6E-9	-68.9E-9	-63.8E-9	-62.7E-9	-55.7E-9	-77.2E-9	-67.4E-9	-69.5E-9	-75.2E-9
off5	-31.7E-9	-30.8E-9	-38.0E-9	-36.3E-9	-35.7E-9	-30.9E-9	-44.2E-9	-38.4E-9	-39.9E-9	-42.6E-9
Radiation-Mean OFF	-43.7E-9	-42.5E-9	-52.1E-9	-49.4E-9	-47.9E-9	-42.5E-9	-58.7E-9	-51.6E-9	-52.8E-9	-57.5E-9
Standarddeviation	13.1E-9	12.9E-9	16.4E-9	14.5E-9	14.8E-9	12.9E-9	18.6E-9	16.3E-9	17.0E-9	18.7E-9
Mean + kσ	-7.7E-9	-7.1E-9	-7.1E-9	-9.5E-9	-7.3E-9	-7.0E-9	-7.8E-9	-6.8E-9	-6.2E-9	-6.3E-9
Mean - kơ	-79.7E-9	-77.8E-9	-97.1E-9	-89.3E-9	-88.5E-9	-77.9E-9	-109.6E-9	-96.3E-9	-99.4E-9	-108.8E-9
Reference				Total Dose	[krad (Si)]				Anne	aling
	0	9.71	21.20	32.64	45.69	100.96	150.42	204.41	24h @ RT	68h @ 100°(
Ref1	-38.1E-9	-43.5E-9	-44.7E-9	-45.7E-9	-44.5E-9	-40.0E-9	-52.5E-9	-44.0E-9	-43.3E-9	-47.9E-9
Min. Value	-20.0E-6	-20.0E-6	-20.0E-6	-20.0E-6	-20.0E-6	-20.0E-6	-20.0E-6	-20.0E-6	-20.0E-6	-20.0E-6







8 Results HDR

8.1 Overview: Pass/Fail

Pass/Fail					Total Dose	[krad (Si)]				Annealing	
		PRE	10 krad	20 krad	30 krad	50 krad	100 krad	150 krad	200 krad	RT	100 °C
Vbr_CEO	On										
VDI_CEO	Off										
I_Vbr_CEO	On										
I_VDI_CEO	Off										
	On										
I_CEO	Off										
	On										
I_EBO	Off										
V CE CAT	On										
V_CE_SAT	Off										
V DE CAT	On										
V_BE_SAT	Off										
	On										
HFE_1	Off										
1155 2	On										
HFE_2	Off										
L CEV	On										
I_CEX	Off										



8.2 Collector-emitter breakdown voltage

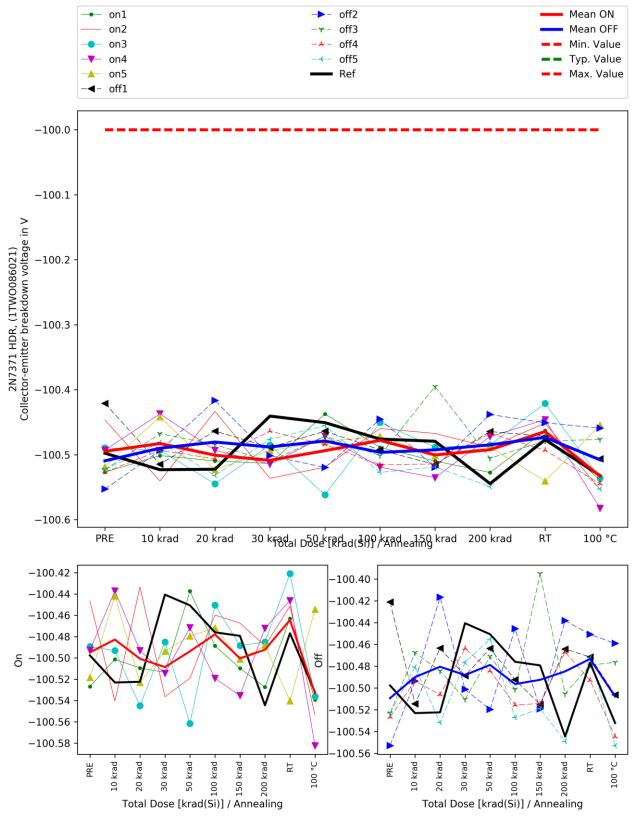
Collector-emitter breakdown voltage Vbr_CEO in V Limit: x < -100.0

2N7371 HDR
Date-/Lotcode: 1TWO086021

ON-Mode		-100.5E+0 -100.5E+0									
	PRE	10 krad	20 krad	30 krad	50 krad	100 krad	150 krad	200 krad	RT	100 °C	
on1	-100.5E+0	-100.5E+0	-100.5E+0	-100.5E+0	-100.4E+0	-100.5E+0	-100.5E+0	-100.5E+0	-100.5E+0	-100.5E+0	
on2	-100.4E+0	-100.5E+0	-100.4E+0	-100.5E+0	-100.5E+0	-100.5E+0	-100.5E+0	-100.5E+0	-100.5E+0	-100.6E+0	
on3	-100.5E+0	-100.5E+0	-100.5E+0	-100.5E+0	-100.6E+0	-100.5E+0	-100.5E+0	-100.5E+0	-100.4E+0	-100.5E+0	
on4	-100.5E+0	-100.4E+0	-100.5E+0	-100.5E+0	-100.5E+0	-100.5E+0	-100.5E+0	-100.5E+0	-100.4E+0	-100.6E+0	
on5	-100.5E+0	-100.4E+0	-100.5E+0	-100.5E+0	-100.5E+0	-100.5E+0	-100.5E+0	-100.5E+0	-100.5E+0	-100.5E+0	
Radiation-Mean ON	-100.5E+0	-100.5E+0	-100.5E+0	-100.5E+0	-100.5E+0	-100.5E+0	-100.5E+0	-100.5E+0	-100.5E+0	-100.5E+0	
Standarddeviation	31.4E-3	43.4E-3	42.2E-3	20.1E-3	47.7E-3	27.1E-3	25.2E-3	20.8E-3	45.3E-3	47.7E-3	
Mean + kσ	-100.4E+0	-100.4E+0	-100.4E+0	-100.5E+0	-100.4E+0	-100.4E+0	-100.4E+0	-100.4E+0	-100.3E+0	-100.4E+0	
Mean - kơ	-100.6E+0	-100.6E+0	-100.6E+0	-100.6E+0	-100.6E+0	-100.6E+0	-100.6E+0	-100.5E+0	-100.6E+0	-100.7E+0	
OFF-Mode				Total Dose	[krad (Si)]				Annea	aling	
	PRE	10 krad	20 krad	30 krad	50 krad	100 krad	150 krad	200 krad	RT	100 °C	
off1	-100.4E+0	-100.5E+0	-100.5E+0	-100.5E+0	-100.5E+0	-100.5E+0	-100.5E+0	-100.5E+0	-100.5E+0	-100.5E+0	
off2	-100.6E+0	-100.5E+0	-100.4E+0	-100.5E+0	-100.5E+0	-100.4E+0	-100.5E+0	-100.4E+0	-100.5E+0	-100.5E+0	
off3	-100.5E+0	-100.5E+0	-100.5E+0	-100.5E+0	-100.5E+0	-100.5E+0	-100.4E+0	-100.5E+0	-100.5E+0	-100.5E+0	
off4	-100.5E+0	-100.5E+0	-100.5E+0	-100.5E+0	-100.5E+0	-100.5E+0	-100.5E+0	-100.5E+0	-100.5E+0	-100.5E+0	
off5	-100.5E+0	-100.5E+0	-100.5E+0	-100.5E+0	-100.5E+0	-100.5E+0	-100.5E+0	-100.5E+0	-100.5E+0	-100.6E+0	
Radiation-Mean OFF	-100.5E+0	-100.5E+0	-100.5E+0	-100.5E+0	-100.5E+0	-100.5E+0	-100.5E+0	-100.5E+0	-100.5E+0	-100.5E+0	
Standarddeviation	50.9E-3	17.4E-3	43.7E-3	18.7E-3	25.2E-3	31.4E-3	54.5E-3	43.2E-3	15.3E-3	41.1E-3	
Mean + kσ	-100.4E+0	-100.4E+0	-100.4E+0	-100.4E+0	-100.4E+0	-100.4E+0	-100.3E+0	-100.4E+0	-100.4E+0	-100.4E+0	
Mean - kơ	-100.6E+0	-100.5E+0	-100.6E+0	-100.5E+0	-100.5E+0	-100.6E+0	-100.6E+0	-100.6E+0	-100.5E+0	-100.6E+0	
Peference				Total Dose	fluxed (C:))				Annes	ling	

Reference				Total Dose	[krad (Si)]				Annea	aling
	PRE	10 krad	20 krad	30 krad	50 krad	100 krad	150 krad	200 krad	RT	100 °C
Ref1	-100.5E+0	-100.5E+0	-100.5E+0	-100.4E+0	-100.5E+0	-100.5E+0	-100.5E+0	-100.5E+0	-100.5E+0	-100.5E+0
Max. Value	-100.0E+0	-100.0E+0	-100.0E+0	-100.0E+0	-100.0E+0	-100.0E+0	-100.0E+0	-100.0E+0	-100.0E+0	-100.0E+0





Author: Michael Steffens Report 016/2017 Version 1.0



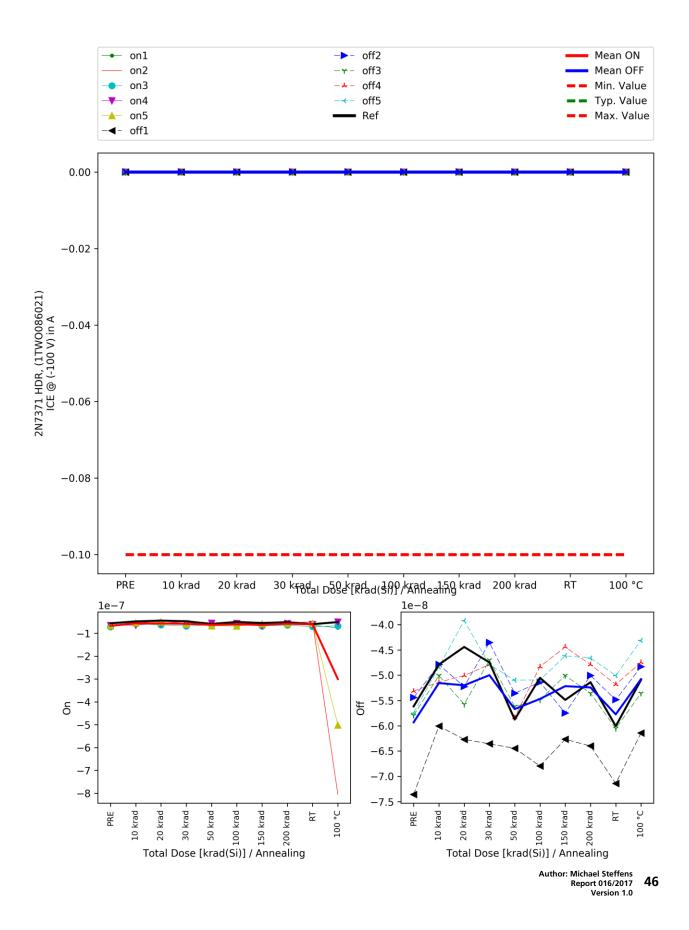
8.3 ICE @ (-100 V)

ICE @ (-100 V) I_Vbr_CEO in A Limit: -0.1 < x

2N7371 HDR Date-/Lotcode: 1TWO086021

ON-Mode				Total Dose	[krad (Si)]				Annea	ling
	PRE	10 krad	20 krad	30 krad	50 krad	100 krad	150 krad	200 krad	RT	100 °C
on1	-64.9E-9	-54.4E-9	-60.1E-9	-56.2E-9	-65.8E-9	-62.3E-9	-61.8E-9	-56.6E-9	-64.9E-9	-75.8E-9
on2	-68.4E-9	-49.7E-9	-54.9E-9	-49.6E-9	-62.3E-9	-56.2E-9	-59.2E-9	-54.9E-9	-50.1E-9	-805.4E-9
on3	-71.4E-9	-58.4E-9	-63.6E-9	-68.4E-9	-63.2E-9	-61.4E-9	-67.9E-9	-64.4E-9	-71.0E-9	-67.5E-9
on4	-65.8E-9	-64.0E-9	-55.3E-9	-57.9E-9	-55.7E-9	-56.6E-9	-67.5E-9	-56.6E-9	-61.4E-9	-51.0E-9
on5	-65.8E-9	-54.4E-9	-50.9E-9	-60.1E-9	-67.1E-9	-68.4E-9	-59.2E-9	-57.9E-9	-56.6E-9	-501.5E-9
Radiation-Mean ON	-67.2E-9	-56.2E-9	-56.9E-9	-58.4E-9	-62.8E-9	-61.0E-9	-63.1E-9	-58.1E-9	-60.8E-9	-300.2E-9
Standarddeviation	2.7E-9	5.3E-9	4.9E-9	6.8E-9	4.4E-9	5.0E-9	4.3E-9	3.7E-9	7.9E-9	340.0E-9
Mean + kơ	-59.9E-9	-41.5E-9	-43.5E-9	-39.8E-9	-50.7E-9	-47.3E-9	-51.3E-9	-47.9E-9	-39.0E-9	632.0E-9
Mean - kơ	-74.6E-9	-70.8E-9	-70.4E-9	-77.1E-9	-74.8E-9	-74.6E-9	-75.0E-9	-68.3E-9	-82.6E-9	-1.2E-6
OFF-Mode				Total Dose	[krad (Si)]				Annea	ling
	PRE	10 krad	20 krad	30 krad	50 krad	100 krad	150 krad	200 krad	RT	100 °C
off1	-73.6E-9	-60.1E-9	-62.7E-9	-63.6E-9	-64.5E-9	-67.9E-9	-62.7E-9	-64.0E-9	-71.4E-9	-61.4E-9
off2	-54.4E-9	-47.9E-9	-52.3E-9	-43.6E-9	-53.6E-9	-51.4E-9	-57.5E-9	-50.1E-9	-54.9E-9	-48.3E-9
off3	-57.9E-9	-50.1E-9	-55.8E-9	-47.0E-9	-56.2E-9	-54.9E-9	-50.1E-9	-53.6E-9	-60.6E-9	-53.6E-9
off4	-53.1E-9	-51.4E-9	-50.1E-9	-47.9E-9	-58.3E-9	-48.3E-9	-44.4E-9	-47.9E-9	-51.8E-9	-47.5E-9
off5	-57.5E-9	-48.3E-9	-39.2E-9	-47.9E-9	-51.0E-9	-50.9E-9	-46.2E-9	-46.6E-9	-50.1E-9	-43.1E-9
Radiation-Mean OFF	-59.3E-9	-51.6E-9	-52.0E-9	-50.0E-9	-56.7E-9	-54.7E-9	-52.2E-9	-52.4E-9	-57.7E-9	-50.8E-9
Standarddeviation	8.2E-9	5.0E-9	8.6E-9	7.8E-9	5.1E-9	7.8E-9	7.7E-9	7.0E-9	8.6E-9	7.0E-9
Mean + kơ	-36.7E-9	-38.0E-9	-28.4E-9	-28.6E-9	-42.6E-9	-33.4E-9	-31.0E-9	-33.3E-9	-34.1E-9	-31.6E-9
Mean - kơ	-81.9E-9	-65.2E-9	-75.6E-9	-71.4E-9	-70.8E-9	-76.0E-9	-73.4E-9	-71.6E-9	-81.4E-9	-70.0E-9
Reference				Total Dose	[krad (Si)]				Annea	ling
	PRE	10 krad	20 krad	30 krad	50 krad	100 krad	150 krad	200 krad	RT	100 °C
Ref1	-56.2E-9	-47.9E-9	-44.4E-9	-47.5E-9	-58.8E-9	-50.5E-9	-54.9E-9	-51.4E-9	-60.1E-9	-50.9E-9
Min. Value	-100.0E-3	-100.0E-3	-100.0E-3	-100.0E-3	-100.0E-3	-100.0E-3	-100.0E-3	-100.0E-3	-100.0E-3	-100.0E-3









8.4 Collector-Emitter cut-off current (VBE = 0)

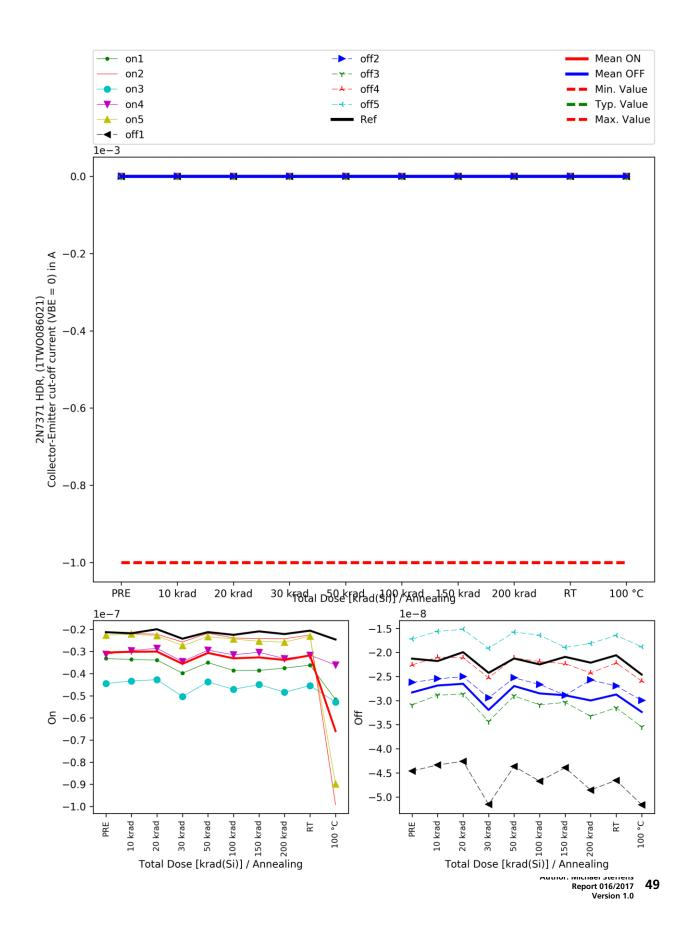
Collector-Emitter cut-off current (VBE = 0) I_CEO in A

Limit: -0.001 < x

2N7371 HDR Date-/Lotcode: 1TWO086021

ON-Mode				Total Dose	[krad (Si)]				Annealing	
	PRE	10 krad	20 krad	30 krad	50 krad	100 krad	150 krad	200 krad	RT	100 °C
on1	-33.2E-9	-33.6E-9	-33.9E-9	-39.8E-9	-35.0E-9	-38.6E-9	-38.5E-9	-37.5E-9	-36.2E-9	-51.7E-9
on2	-20.9E-9	-21.8E-9	-22.2E-9	-25.7E-9	-21.8E-9	-23.9E-9	-24.2E-9	-24.3E-9	-22.5E-9	-99.2E-9
on3	-44.4E-9	-43.3E-9	-42.7E-9	-50.4E-9	-43.7E-9	-47.1E-9	-44.9E-9	-48.4E-9	-45.4E-9	-52.9E-9
on4	-31.3E-9	-29.6E-9	-28.6E-9	-34.6E-9	-29.4E-9	-31.5E-9	-30.4E-9	-33.2E-9	-31.7E-9	-36.1E-9
on5	-22.6E-9	-22.2E-9	-22.9E-9	-27.4E-9	-23.3E-9	-24.4E-9	-25.4E-9	-25.8E-9	-23.1E-9	-89.8E-9
Radiation-Mean ON	-30.5E-9	-30.1E-9	-30.0E-9	-35.6E-9	-30.6E-9	-33.1E-9	-32.7E-9	-33.8E-9	-31.8E-9	-65.9E-9
Standarddeviation	9.4E-9	8.9E-9	8.5E-9	10.0E-9	9.0E-9	9.9E-9	8.9E-9	9.8E-9	9.6E-9	27.1E-9
Mean + kσ	-4.7E-9	-5.6E-9	-6.7E-9	-8.0E-9	-6.0E-9	-6.1E-9	-8.3E-9	-7.0E-9	-5.5E-9	8.5E-9
Mean - kơ	-56.3E-9	-54.6E-9	-53.4E-9	-63.1E-9	-55.3E-9	-60.1E-9	-57.0E-9	-60.6E-9	-58.0E-9	-140.3E-9
OFF-Mode				Total Dose	[krad (Si)]				Annea	ling
	PRE	10 krad	20 krad	30 krad	50 krad	100 krad	150 krad	200 krad	RT	100 °C
off1	-44.6E-9	-43.4E-9	-42.6E-9	-51.5E-9	-43.6E-9	-46.7E-9	-43.9E-9	-48.6E-9	-46.5E-9	-51.6E-9
off2	-26.2E-9	-25.5E-9	-25.0E-9	-29.4E-9	-25.3E-9	-26.6E-9	-28.9E-9	-25.7E-9	-27.0E-9	-30.0E-9
off3	-30.9E-9	-28.9E-9	-28.6E-9	-34.3E-9	-29.0E-9	-30.9E-9	-30.4E-9	-33.2E-9	-31.5E-9	-35.4E-9
off4	-22.6E-9	-21.0E-9	-21.1E-9	-25.3E-9	-21.1E-9	-21.9E-9	-22.3E-9	-24.2E-9	-22.2E-9	-26.0E-9
off5	-17.2E-9	-15.6E-9	-15.2E-9	-19.2E-9	-15.8E-9	-16.4E-9	-19.0E-9	-18.1E-9	-16.5E-9	-18.8E-9
Radiation-Mean OFF	-28.3E-9	-26.9E-9	-26.5E-9	-31.9E-9	-27.0E-9	-28.5E-9	-28.9E-9	-30.0E-9	-28.7E-9	-32.4E-9
Standarddeviation	10.4E-9	10.5E-9	10.3E-9	12.3E-9	10.5E-9	11.5E-9	9.6E-9	11.7E-9	11.4E-9	12.4E-9
Mean + kσ	214.9E-12	1.9E-9	1.7E-9	1.8E-9	1.9E-9	3.1E-9	-2.5E-9	2.1E-9	2.6E-9	1.5E-9
Mean - kơ	-56.8E-9	-55.6E-9	-54.7E-9	-65.6E-9	-55.9E-9	-60.1E-9	-55.2E-9	-62.1E-9	-60.0E-9	-66.2E-9
Reference				Total Dose	[krad (Si)]				Annea	ling
	PRE	10 krad	20 krad	30 krad	50 krad	100 krad	150 krad	200 krad	RT	100 °C
Ref1	-21.3E-9	-21.8E-9	-19.9E-9	-24.2E-9	-21.2E-9	-22.5E-9	-20.9E-9	-22.1E-9	-20.6E-9	-24.6E-9
Min. Value	-1.0E-3	-1.0E-3	-1.0E-3	-1.0E-3	-1.0E-3	-1.0E-3	-1.0E-3	-1.0E-3	-1.0E-3	-1.0E-3







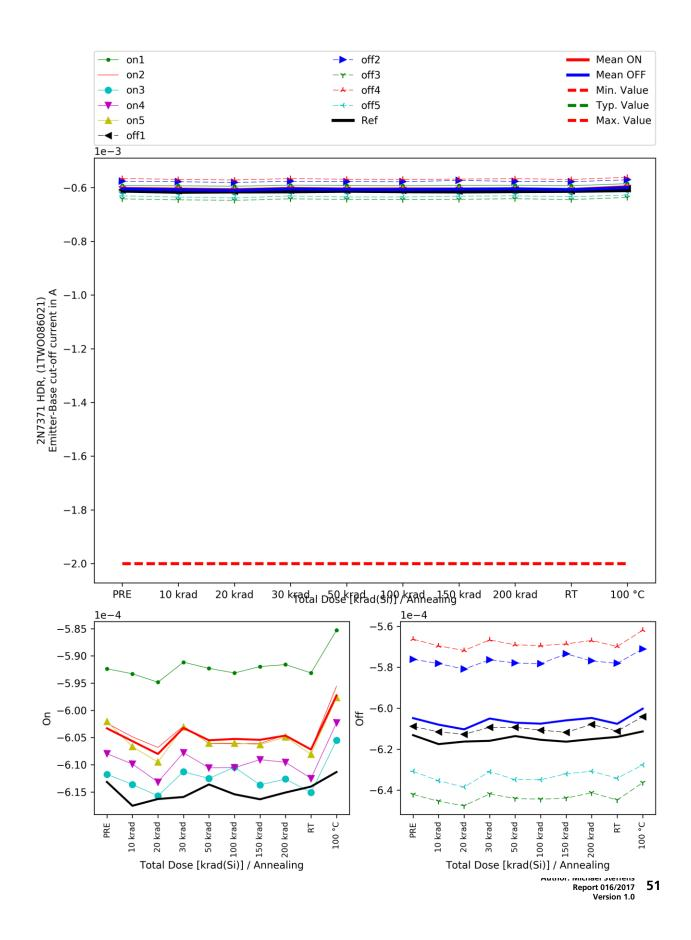
8.5 Emitter-Base cut-off current

Emitter-Base cut-off current I_EBO in A

2N7371 HDR Date-/Lotcode: 1TWO086021

ON-Mode				Total Dose	[krad (Si)]				Annea	ling
	PRE	10 krad	20 krad	30 krad	50 krad	100 krad	150 krad	200 krad	RT	100 °C
on1	-592.4E-6	-593.3E-6	-594.8E-6	-591.2E-6	-592.3E-6	-593.1E-6	-592.0E-6	-591.6E-6	-593.1E-6	-585.3E-6
on2	-602.4E-6	-604.9E-6	-606.8E-6	-602.9E-6	-606.1E-6	-606.2E-6	-606.1E-6	-604.5E-6	-607.2E-6	-595.6E-6
on3	-611.8E-6	-613.6E-6	-615.7E-6	-611.3E-6	-612.5E-6	-610.4E-6	-613.7E-6	-612.6E-6	-615.1E-6	-605.5E-6
on4	-608.0E-6	-609.9E-6	-613.2E-6	-607.8E-6	-610.6E-6	-610.5E-6	-609.1E-6	-609.5E-6	-612.5E-6	-602.3E-6
on5	-602.1E-6	-606.7E-6	-609.5E-6	-603.1E-6	-606.0E-6	-606.0E-6	-606.3E-6	-604.9E-6	-608.1E-6	-597.7E-6
Radiation-Mean ON	-603.3E-6	-605.7E-6	-608.0E-6	-603.2E-6	-605.5E-6	-605.3E-6	-605.4E-6	-604.6E-6	-607.2E-6	-597.3E-6
Standarddeviation	7.3E-6	7.7E-6	8.1E-6	7.6E-6	7.9E-6	7.1E-6	8.1E-6	8.0E-6	8.5E-6	7.7E-6
Mean + kσ	-583.2E-6	-584.6E-6	-585.8E-6	-582.4E-6	-583.8E-6	-585.7E-6	-583.1E-6	-582.6E-6	-583.9E-6	-576.0E-6
Mean - ko	-623.4E-6	-626.7E-6	-630.3E-6	-624.1E-6	-627.2E-6	-624.8E-6	-627.7E-6	-626.7E-6	-630.5E-6	-618.5E-6
OFF-Mode				Total Dose	[krad (Si)]				Annea	ling
	PRE	10 krad	20 krad	30 krad	50 krad	100 krad	150 krad	200 krad	RT	100 °C
off1	-608.9E-6	-611.5E-6	-612.7E-6	-609.3E-6	-609.4E-6	-610.7E-6	-611.8E-6	-607.9E-6	-611.2E-6	-604.1E-6
off2	-576.1E-6	-578.2E-6	-580.9E-6	-576.4E-6	-577.9E-6	-578.3E-6	-573.5E-6	-576.9E-6	-578.1E-6	-571.1E-6
off3	-642.1E-6	-645.4E-6	-647.6E-6	-641.9E-6	-644.1E-6	-644.4E-6	-643.9E-6	-641.3E-6	-644.8E-6	-636.3E-6
off4	-566.3E-6	-569.6E-6	-571.8E-6	-566.7E-6	-569.1E-6	-569.4E-6	-568.6E-6	-566.9E-6	-569.9E-6	-561.9E-6
off5	-630.8E-6	-635.4E-6	-638.5E-6	-631.0E-6	-634.9E-6	-634.9E-6	-632.0E-6	-630.8E-6	-634.2E-6	-627.7E-6
Radiation-Mean OFF	-604.8E-6	-608.0E-6	-610.3E-6	-605.0E-6	-607.1E-6	-607.6E-6	-605.9E-6	-604.8E-6	-607.6E-6	-600.2E-6
Standarddeviation	33.1E-6	33.6E-6	33.7E-6	32.9E-6	33.3E-6	33.3E-6	33.9E-6	32.5E-6	33.2E-6	33.1E-6
Mean + kơ	-514.0E-6	-515.8E-6	-517.9E-6	-514.7E-6	-515.7E-6	-516.3E-6	-512.9E-6	-515.7E-6	-516.7E-6	-509.4E-6
Mean - kơ	-695.7E-6	-700.3E-6	-702.7E-6	-695.4E-6	-698.5E-6	-698.8E-6	-699.0E-6	-693.9E-6	-698.6E-6	-691.1E-6
Reference				Total Dose	[krad (Si)]				Annea	ling
	PRE	10 krad	20 krad	30 krad	50 krad	100 krad	150 krad	200 krad	RT	100 °C
Ref1	-613.2E-6	-617.5E-6	-616.3E-6	-615.9E-6	-613.6E-6	-615.4E-6	-616.3E-6	-615.1E-6	-614.0E-6	-611.3E-6
Min. Value	-2.0E-3	-2.0E-3	-2.0E-3	-2.0E-3	-2.0E-3	-2.0E-3	-2.0E-3	-2.0E-3	-2.0E-3	-2.0E-3







2N7371 HDR

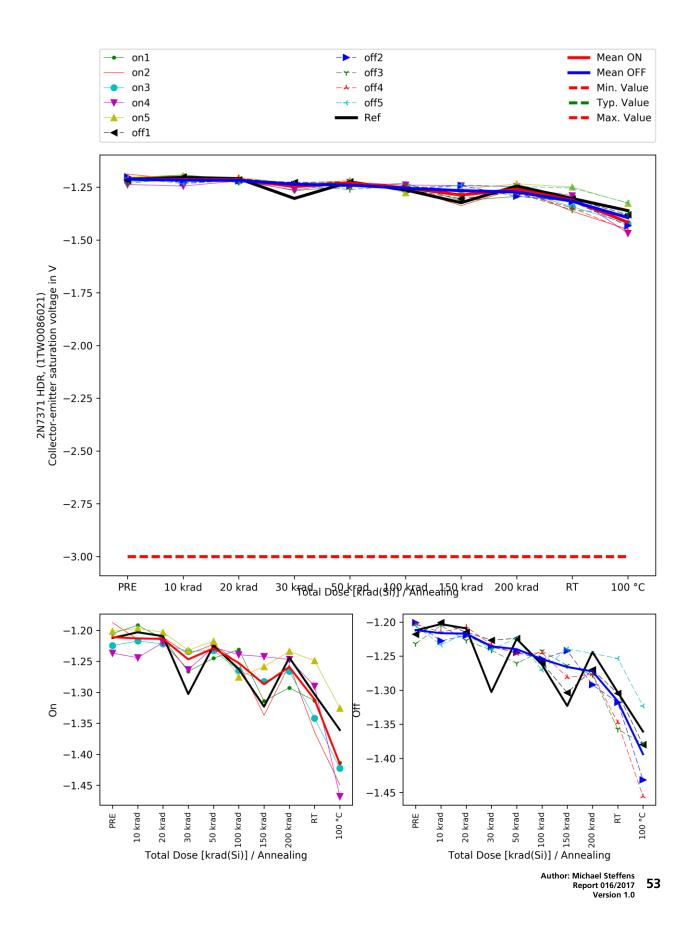
Date-/Lotcode: 1TWO086021

8.6 Collector-emitter saturation voltage

Collector-emitter saturation voltage V_CE_SAT in V Limit: -3.0 < x

ON-Mode				Total Dose	[krad (Si)]				Annea	ling
	PRE	10 krad	20 krad	30 krad	50 krad	100 krad	150 krad	200 krad	RT	100 °C
on1	-1.2E+0	-1.2E+0	-1.2E+0	-1.3E+0	-1.2E+0	-1.2E+0	-1.3E+0	-1.3E+0	-1.3E+0	-1.4E+0
on2	-1.2E+0	-1.2E+0	-1.2E+0	-1.2E+0	-1.2E+0	-1.3E+0	-1.3E+0	-1.3E+0	-1.4E+0	-1.4E+0
on3	-1.2E+0	-1.2E+0	-1.2E+0	-1.2E+0	-1.2E+0	-1.3E+0	-1.3E+0	-1.3E+0	-1.3E+0	-1.4E+0
on4	-1.2E+0	-1.2E+0	-1.2E+0	-1.3E+0	-1.2E+0	-1.2E+0	-1.2E+0	-1.2E+0	-1.3E+0	-1.5E+0
on5	-1.2E+0	-1.2E+0	-1.2E+0	-1.2E+0	-1.2E+0	-1.3E+0	-1.3E+0	-1.2E+0	-1.2E+0	-1.3E+0
Radiation-Mean ON	-1.2E+0	-1.2E+0	-1.2E+0	-1.2E+0	-1.2E+0	-1.3E+0	-1.3E+0	-1.3E+0	-1.3E+0	-1.4E+0
Standarddeviation	19.5E-3	20.6E-3	7.4E-3	16.7E-3	10.5E-3	18.1E-3	38.9E-3	22.3E-3	45.0E-3	54.8E-3
Mean + kσ	-1.2E+0	-1.2E+0	-1.2E+0	-1.2E+0	-1.2E+0	-1.2E+0	-1.2E+0	-1.2E+0	-1.2E+0	-1.3E+0
Mean - kơ	-1.3E+0	-1.3E+0	-1.2E+0	-1.3E+0	-1.3E+0	-1.3E+0	-1.4E+0	-1.3E+0	-1.4E+0	-1.6E+0
OFF-Mode				Total Dose	[krad (Si)]				Annea	ling
	PRE	10 krad	20 krad	30 krad	50 krad	100 krad	150 krad	200 krad	RT	100 °C
off1	-1.2E+0	-1.2E+0	-1.2E+0	-1.2E+0	-1.2E+0	-1.3E+0	-1.3E+0	-1.3E+0	-1.3E+0	-1.4E+0
off2	-1.2E+0	-1.2E+0	-1.2E+0	-1.2E+0	-1.2E+0	-1.3E+0	-1.2E+0	-1.3E+0	-1.3E+0	-1.4E+0
off3	-1.2E+0	-1.2E+0	-1.2E+0	-1.2E+0	-1.3E+0	-1.2E+0	-1.3E+0	-1.3E+0	-1.4E+0	-1.4E+0
off4	-1.2E+0	-1.2E+0	-1.2E+0	-1.2E+0	-1.2E+0	-1.2E+0	-1.3E+0	-1.3E+0	-1.3E+0	-1.5E+0
off5	-1.2E+0	-1.2E+0	-1.2E+0	-1.2E+0	-1.2E+0	-1.3E+0	-1.2E+0	-1.2E+0	-1.3E+0	-1.3E+0
Radiation-Mean OFF	-1.2E+0	-1.2E+0	-1.2E+0	-1.2E+0	-1.2E+0	-1.3E+0	-1.3E+0	-1.3E+0	-1.3E+0	-1.4E+0
Standarddeviation	12.9E-3	14.0E-3	7.3E-3	6.0E-3	16.0E-3	11.3E-3	27.0E-3	16.8E-3	41.0E-3	51.7E-3
Mean + kσ	-1.2E+0	-1.2E+0	-1.2E+0	-1.2E+0	-1.2E+0	-1.2E+0	-1.2E+0	-1.2E+0	-1.2E+0	-1.3E+0
Mean - kơ	-1.2E+0	-1.3E+0	-1.2E+0	-1.3E+0	-1.3E+0	-1.3E+0	-1.3E+0	-1.3E+0	-1.4E+0	-1.5E+0
Reference				Total Dose	[krad (Si)]				Annea	ling
	PRE	10 krad	20 krad	30 krad	50 krad	100 krad	150 krad	200 krad	RT	100 °C
Ref1	-1.2E+0	-1.2E+0	-1.2E+0	-1.3E+0	-1.2E+0	-1.3E+0	-1.3E+0	-1.2E+0	-1.3E+0	-1.4E+0
Min. Value	-3.0E+0	-3.0E+0	-3.0E+0	-3.0E+0	-3.0E+0	-3.0E+0	-3.0E+0	-3.0E+0	-3.0E+0	-3.0E+0







Base emitter saturation voltage 8.7

Base emitter saturation voltage V_BE_SAT in V Limit: -4.0 < x

ON-Mode

	PRE	10 krad	20 krad	30 krad	50 krad	100 krad	150 krad	200 krad	RT	100 °C
on1	-1.8E+0	-1.9E+0	-1.9E+0	-1.9E+0	-1.9E+0	-1.9E+0	-1.9E+0	-1.9E+0	-1.9E+0	-2.0E+0
on2	-1.9E+0	-1.9E+0	-1.9E+0	-1.9E+0	-1.9E+0	-1.9E+0	-1.9E+0	-1.9E+0	-2.0E+0	-2.0E+0
on3	-1.8E+0	-1.8E+0	-1.8E+0	-1.9E+0	-1.9E+0	-1.9E+0	-1.9E+0	-1.9E+0	-1.9E+0	-1.9E+0
on4	-1.9E+0	-1.9E+0	-1.8E+0	-1.9E+0	-1.9E+0	-1.9E+0	-1.9E+0	-1.9E+0	-1.9E+0	-2.0E+0
on5	-1.8E+0	-1.8E+0	-1.8E+0	-1.9E+0	-1.9E+0	-1.9E+0	-1.9E+0	-1.9E+0	-1.9E+0	-1.9E+0
Radiation-Mean ON	-1.8E+0	-1.9E+0	-1.9E+0	-1.9E+0	-1.9E+0	-1.9E+0	-1.9E+0	-1.9E+0	-1.9E+0	-2.0E+0
Standarddeviation	17.8E-3	13.4E-3	26.1E-3	22.9E-3	13.1E-3	25.3E-3	27.6E-3	12.9E-3	33.4E-3	49.6E-3
Mean + kơ	-1.8E+0	-1.8E+0	-1.8E+0	-1.8E+0	-1.8E+0	-1.8E+0	-1.8E+0	-1.8E+0	-1.8E+0	-1.8E+0
Mean - kơ	-1.9E+0	-1.9E+0	-1.9E+0	-2.0E+0	-1.9E+0	-2.0E+0	-2.0E+0	-1.9E+0	-2.0E+0	-2.1E+0
	Total Dose [krad (Si)]								Annealing	
OFF-Mode				Total Dose	[krad (Si)]				Annea	ling
OFF-Mode	PRE	10 krad	20 krad	Total Dose 30 krad	[krad (Si)] 50 krad	100 krad	150 krad	200 krad	Annea RT	aling 100 °C
OFF-Mode	PRE -1.9E+0	10 krad -1.9E+0	20 krad -1.8E+0			100 krad -1.9E+0	150 krad -1.9E+0	200 krad -1.9E+0	RT	<u> </u>
				30 krad	50 krad				RT -1.9E+0	100 °C
off1	-1.9E+0	-1.9E+0	-1.8E+0	30 krad -1.9E+0	50 krad -1.9E+0	-1.9E+0	-1.9E+0	-1.9E+0	RT -1.9E+0 -1.9E+0	100 °C -2.0E+0
off1 off2	-1.9E+0 -1.8E+0	-1.9E+0 -1.9E+0	-1.8E+0 -1.9E+0	30 krad -1.9E+0 -1.8E+0	50 krad -1.9E+0 -1.9E+0	-1.9E+0 -1.9E+0	-1.9E+0 -1.9E+0	-1.9E+0 -1.9E+0	RT -1.9E+0 -1.9E+0 -1.9E+0	100 °C -2.0E+0 -2.0E+0
off1 off2 off3	-1.9E+0 -1.8E+0 -1.8E+0	-1.9E+0 -1.9E+0 -1.9E+0	-1.8E+0 -1.9E+0 -1.9E+0	30 krad -1.9E+0 -1.8E+0 -1.9E+0	50 krad -1.9E+0 -1.9E+0 -1.9E+0	-1.9E+0 -1.9E+0 -1.9E+0	-1.9E+0 -1.9E+0 -1.9E+0	-1.9E+0 -1.9E+0 -1.9E+0	RT -1.9E+0 -1.9E+0 -1.9E+0 -1.9E+0	100 °C -2.0E+0 -2.0E+0 -2.0E+0
off1 off2 off3 off4	-1.9E+0 -1.8E+0 -1.8E+0 -1.9E+0	-1.9E+0 -1.9E+0 -1.9E+0 -1.8E+0	-1.8E+0 -1.9E+0 -1.9E+0 -1.9E+0	30 krad -1.9E+0 -1.8E+0 -1.9E+0 -1.9E+0	50 krad -1.9E+0 -1.9E+0 -1.9E+0 -1.9E+0	-1.9E+0 -1.9E+0 -1.9E+0 -1.9E+0	-1.9E+0 -1.9E+0 -1.9E+0 -1.9E+0	-1.9E+0 -1.9E+0 -1.9E+0 -1.9E+0	RT -1.9E+0 -1.9E+0 -1.9E+0 -1.9E+0 -1.9E+0	100 °C -2.0E+0 -2.0E+0 -2.0E+0 -2.0E+0
off1 off2 off3 off4 off5	-1.9E+0 -1.8E+0 -1.8E+0 -1.9E+0 -1.9E+0	-1.9E+0 -1.9E+0 -1.9E+0 -1.8E+0 -1.9E+0	-1.8E+0 -1.9E+0 -1.9E+0 -1.9E+0 -1.9E+0	30 krad -1.9E+0 -1.8E+0 -1.9E+0 -1.9E+0 -1.9E+0	50 krad -1.9E+0 -1.9E+0 -1.9E+0 -1.9E+0 -1.9E+0 -1.9E+0	-1.9E+0 -1.9E+0 -1.9E+0 -1.9E+0 -1.9E+0	-1.9E+0 -1.9E+0 -1.9E+0 -1.9E+0 -1.9E+0	-1.9E+0 -1.9E+0 -1.9E+0 -1.9E+0 -1.9E+0	RT -1.9E+0 -1.9E+0 -1.9E+0 -1.9E+0 -1.9E+0 -1.9E+0	100 °C -2.0E+0 -2.0E+0 -2.0E+0 -2.0E+0 -1.9E+0

Total Dose [krad (Si)]

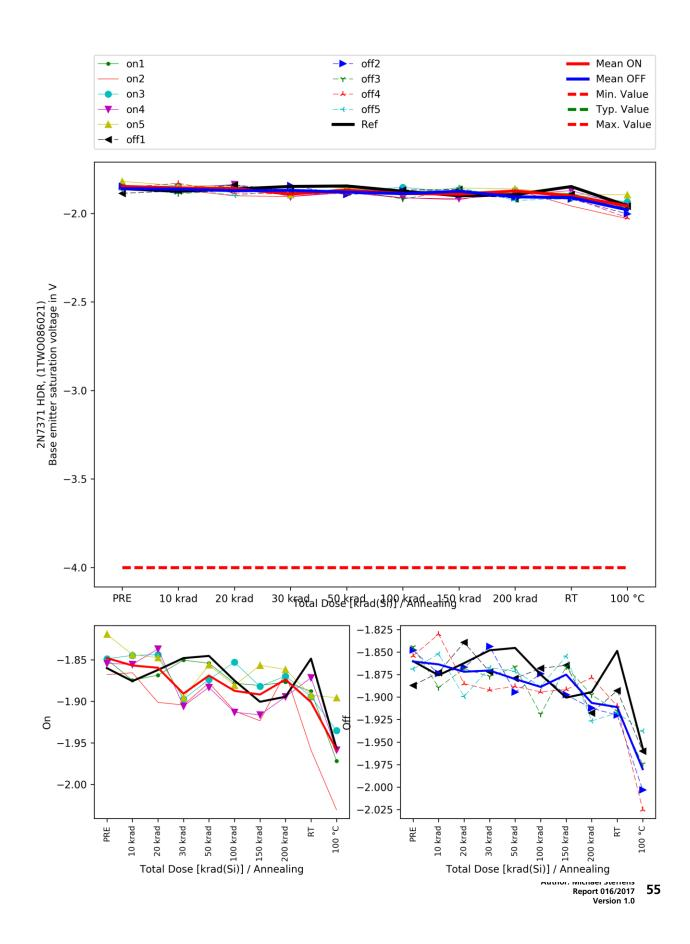
Mean + kσ	-1.8E+0	-1.8E+0	-1.8E+0	-1.8E+0	-1.8E+0	-1.8E+0	-1.8E+0	-1.9E+0	-1.9E+0	-1.9E+0
Mean - ko	-1.9E+0	-1.9E+0	-1.9E+0	-1.9E+0	-1.9E+0	-1.9E+0	-1.9E+0	-2.0E+0	-1.9E+0	-2.1E+0
Reference				Total Dose	[krad (Si)]				Annea	ling
	PRE	10 krad	20 krad	30 krad	50 krad	100 krad	150 krad	200 krad	RT	100 °C
Ref1	-1.9E+0	-1.9E+0	-1.9E+0	-1.8E+0	-1.8E+0	-1.9E+0	-1.9E+0	-1.9E+0	-1.8E+0	-2.0E+0
Min. Value	-4.0E+0	-4.0E+0	-4.0E+0	-4.0E+0	-4.0E+0	-4.0E+0	-4.0E+0	-4.0E+0	-4.0E+0	-4.0E+0

2N7371 HDR

Date-/Lotcode: 1TW0086021

Annealing







8.8 DC current gain (1)

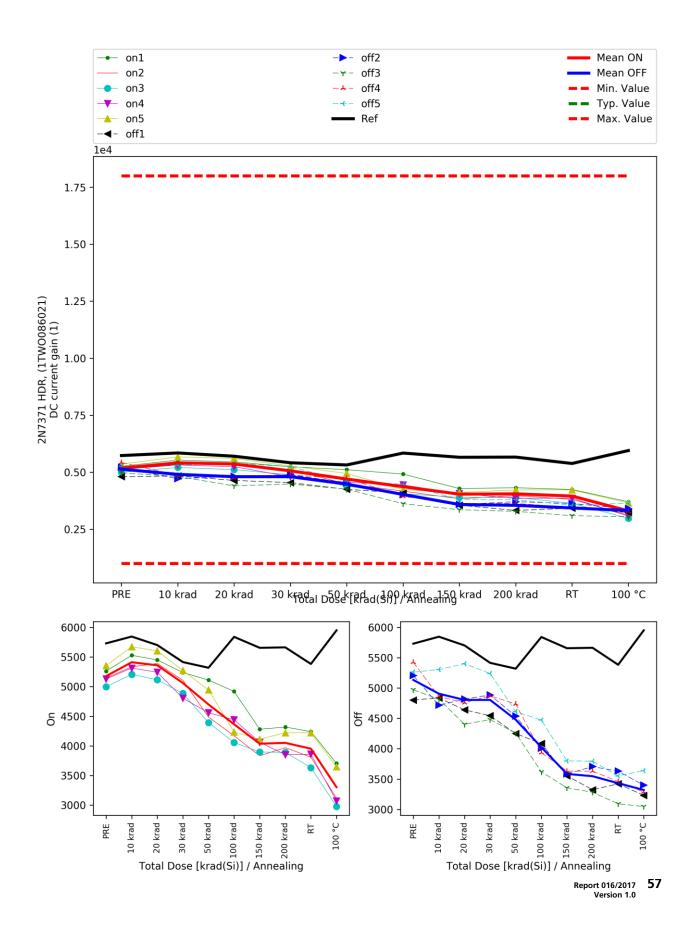
DC current gain (1) HFE_1

Limit: 1000.0 < x < 18000.0

2N7371 HDR Date-/Lotcode: 1TW0086021

ON-Mode				Total Dose	[krad (Si)]				Annea	ling
	PRE	10 krad	20 krad	30 krad	50 krad	100 krad	150 krad	200 krad	RT	100 °C
on1	5.3E+3	5.5E+3	5.5E+3	5.2E+3	5.1E+3	4.9E+3	4.3E+3	4.3E+3	4.2E+3	3.7E+3
on2	5.1E+3	5.3E+3	5.4E+3	5.1E+3	4.5E+3	4.2E+3	3.8E+3	4.0E+3	3.8E+3	3.1E+3
on3	5.0E+3	5.2E+3	5.1E+3	4.9E+3	4.4E+3	4.1E+3	3.9E+3	3.9E+3	3.6E+3	3.0E+3
on4	5.1E+3	5.3E+3	5.2E+3	4.8E+3	4.6E+3	4.4E+3	4.1E+3	3.9E+3	3.9E+3	3.1E+3
on5	5.4E+3	5.7E+3	5.6E+3	5.3E+3	4.9E+3	4.2E+3	4.1E+3	4.2E+3	4.2E+3	3.6E+3
Radiation-Mean ON	5.2E+3	5.4E+3	5.4E+3	5.1E+3	4.7E+3	4.4E+3	4.0E+3	4.1E+3	4.0E+3	3.3E+3
Standarddeviation	136.2E+0	186.4E+0	188.6E+0	208.3E+0	311.3E+0	339.9E+0	178.1E+0	207.2E+0	267.9E+0	343.4E+0
Mean + kσ	5.6E+3	5.9E+3	5.9E+3	5.6E+3	5.6E+3	5.3E+3	4.5E+3	4.6E+3	4.7E+3	4.2E+3
Mean - kơ	4.8E+3	4.9E+3	4.8E+3	4.5E+3	3.8E+3	3.4E+3	3.5E+3	3.5E+3	3.2E+3	2.4E+3
OFF-Mode	Total Dose [krad (Si)]							Annea	ling	
	PRE	10 krad	20 krad	30 krad	50 krad	100 krad	150 krad	200 krad	RT	100 °C
off1	4.8E+3	4.8E+3	4.6E+3	4.5E+3	4.2E+3	4.1E+3	3.6E+3	3.3E+3	3.4E+3	3.2E+3
off2	5.2E+3	4.7E+3	4.8E+3	4.9E+3	4.5E+3	4.0E+3	3.6E+3	3.7E+3	3.6E+3	3.4E+3
off3	5.0E+3	4.8E+3	4.4E+3	4.5E+3	4.3E+3	3.6E+3	3.4E+3	3.3E+3	3.1E+3	3.0E+3
off4	5.4E+3	4.9E+3	4.8E+3	4.9E+3	4.7E+3	3.9E+3	3.6E+3	3.6E+3	3.5E+3	3.3E+3
off5	5.3E+3	5.3E+3	5.4E+3	5.2E+3	4.6E+3	4.5E+3	3.8E+3	3.8E+3	3.6E+3	3.6E+3
Radiation-Mean OFF	5.1E+3	4.9E+3	4.8E+3	4.8E+3	4.5E+3	4.0E+3	3.6E+3	3.5E+3	3.4E+3	3.3E+3
Standarddeviation	246.2E+0	229.3E+0	369.4E+0	304.9E+0	217.7E+0	306.8E+0	159.2E+0	230.5E+0	206.0E+0	219.0E+0
Mean + kσ	5.8E+3	5.5E+3	5.8E+3	5.6E+3	5.1E+3	4.9E+3	4.0E+3	4.2E+3	4.0E+3	3.9E+3
Mean - kơ	4.5E+3	4.3E+3	3.8E+3	4.0E+3	3.9E+3	3.2E+3	3.1E+3	2.9E+3	2.9E+3	2.7E+3
Reference				Total Dose	[krad (Si)]				Annea	ling
	PRE	10 krad	20 krad	30 krad	50 krad	100 krad	150 krad	200 krad	RT	100 °C
Ref1	5.7E+3	5.8E+3	5.7E+3	5.4E+3	5.3E+3	5.8E+3	5.7E+3	5.7E+3	5.4E+3	5.9E+3
Min. Value	1.0E+3	1.0E+3	1.0E+3	1.0E+3	1.0E+3	1.0E+3	1.0E+3	1.0E+3	1.0E+3	1.0E+3
Max. Value	18.0E+3	18.0E+3	18.0E+3	18.0E+3	18.0E+3	18.0E+3	18.0E+3	18.0E+3	18.0E+3	18.0E+3







8.9 DC current gain (2)

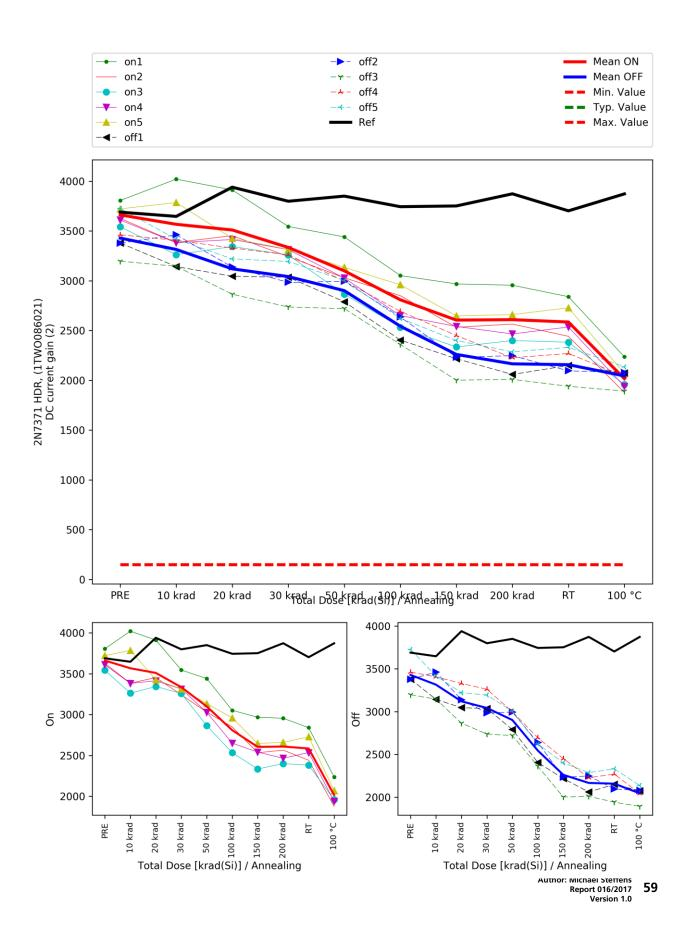
DC current gain (2) HFE_2 Limit: 150.0 < x

Date-/Lotcode: 1TWO086021

2N7371 HDR

ON-Mode				Total Dose	[krad (Si)]				Annea	ling
	PRE	10 krad	20 krad	30 krad	50 krad	100 krad	150 krad	200 krad	RT	100 °C
on1	3.8E+3	4.0E+3	3.9E+3	3.5E+3	3.4E+3	3.1E+3	3.0E+3	3.0E+3	2.8E+3	2.2E+3
on2	3.6E+3	3.4E+3	3.5E+3	3.2E+3	3.0E+3	2.9E+3	2.5E+3	2.6E+3	2.4E+3	1.9E+3
on3	3.5E+3	3.3E+3	3.3E+3	3.3E+3	2.9E+3	2.5E+3	2.3E+3	2.4E+3	2.4E+3	2.0E+3
on4	3.6E+3	3.4E+3	3.4E+3	3.3E+3	3.0E+3	2.7E+3	2.5E+3	2.5E+3	2.5E+3	1.9E+3
on5	3.7E+3	3.8E+3	3.4E+3	3.3E+3	3.1E+3	3.0E+3	2.6E+3	2.7E+3	2.7E+3	2.1E+3
Radiation-Mean ON	3.7E+3	3.6E+3	3.5E+3	3.3E+3	3.1E+3	2.8E+3	2.6E+3	2.6E+3	2.6E+3	2.0E+3
Standarddeviation	103.3E+0	321.9E+0	228.4E+0	121.9E+0	213.8E+0	214.9E+0	232.3E+0	217.2E+0	193.5E+0	141.4E+0
Mean + kσ	3.9E+3	4.4E+3	4.1E+3	3.7E+3	3.7E+3	3.4E+3	3.2E+3	3.2E+3	3.1E+3	2.4E+3
Mean - kơ	3.4E+3	2.7E+3	2.9E+3	3.0E+3	2.5E+3	2.2E+3	2.0E+3	2.0E+3	2.1E+3	1.6E+3
OFF-Mode	Total Dose [krad (Si)]							Annea	ling	
	PRE	10 krad	20 krad	30 krad	50 krad	100 krad	150 krad	200 krad	RT	100 °C
off1	3.4E+3	3.1E+3	3.0E+3	3.0E+3	2.8E+3	2.4E+3	2.2E+3	2.1E+3	2.1E+3	2.1E+3
off2	3.4E+3	3.5E+3	3.1E+3	3.0E+3	3.0E+3	2.6E+3	2.2E+3	2.2E+3	2.1E+3	2.1E+3
off3	3.2E+3	3.1E+3	2.9E+3	2.7E+3	2.7E+3	2.4E+3	2.0E+3	2.0E+3	1.9E+3	1.9E+3
off4	3.5E+3	3.4E+3	3.3E+3	3.3E+3	3.0E+3	2.7E+3	2.5E+3	2.2E+3	2.3E+3	2.0E+3
off5	3.7E+3	3.4E+3	3.2E+3	3.2E+3	3.0E+3	2.6E+3	2.4E+3	2.3E+3	2.3E+3	2.1E+3
Radiation-Mean OFF	3.4E+3	3.3E+3	3.1E+3	3.0E+3	2.9E+3	2.5E+3	2.3E+3	2.2E+3	2.2E+3	2.0E+3
Standarddeviation	192.8E+0	157.0E+0	176.7E+0	204.5E+0	135.8E+0	150.0E+0	177.0E+0	123.0E+0	153.2E+0	92.0E+0
Mean + kσ	4.0E+3	3.7E+3	3.6E+3	3.6E+3	3.3E+3	3.0E+3	2.7E+3	2.5E+3	2.6E+3	2.3E+3
Mean - kơ	2.9E+3	2.9E+3	2.6E+3	2.5E+3	2.5E+3	2.1E+3	1.8E+3	1.8E+3	1.7E+3	1.8E+3
Reference				Total Dose	[krad (Si)]				Annea	ling
	PRE	10 krad	20 krad	30 krad	50 krad	100 krad	150 krad	200 krad	RT	100 °C
Ref1	3.7E+3	3.6E+3	3.9E+3	3.8E+3	3.9E+3	3.7E+3	3.8E+3	3.9E+3	3.7E+3	3.9E+3
Min. Value	150.0E+0	150.0E+0	150.0E+0	150.0E+0	150.0E+0	150.0E+0	150.0E+0	150.0E+0	150.0E+0	150.0E+0







8.10 Collector-Emitter cut-off current (VBE = 1.5 V)

Collector-Emitter cut-off current (VBE = 1.5 V)

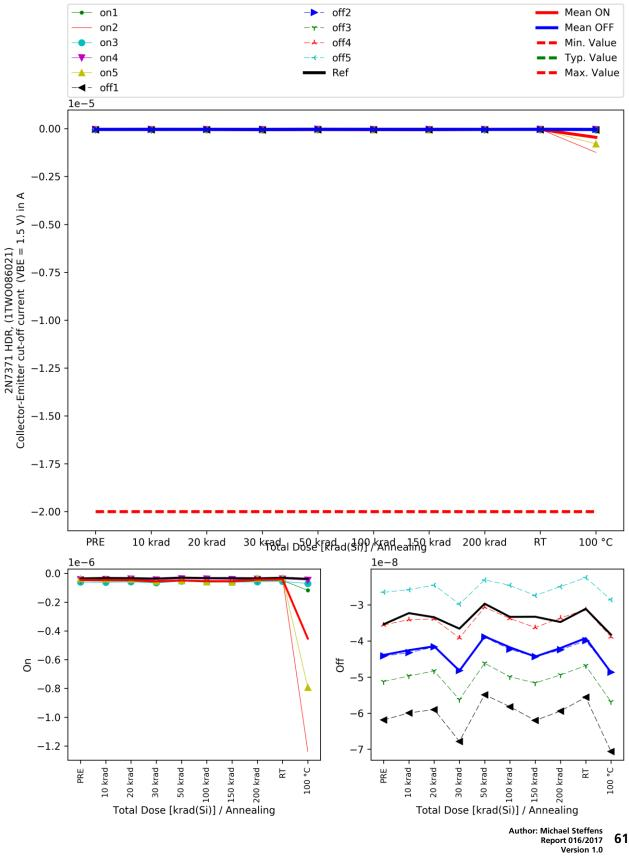
I_CEX in A

2N7371 HDR

Date-/Lotcode: 1TWO086021

ON-Mode				Total Dose	[krad (Si)]				Annea	ling
	PRE	10 krad	20 krad	30 krad	50 krad	100 krad	150 krad	200 krad	RT	100 °C
on1	-52.4E-9	-54.6E-9	-54.2E-9	-62.9E-9	-54.6E-9	-61.6E-9	-61.6E-9	-52.7E-9	-49.9E-9	-117.5E-9
on2	-34.4E-9	-35.6E-9	-38.2E-9	-48.6E-9	-47.8E-9	-50.9E-9	-49.3E-9	-33.0E-9	-31.6E-9	-1.2E-6
on3	-60.8E-9	-62.8E-9	-59.3E-9	-66.7E-9	-55.0E-9	-58.5E-9	-61.8E-9	-59.4E-9	-56.2E-9	-70.7E-9
on4	-43.9E-9	-42.5E-9	-40.1E-9	-46.8E-9	-37.5E-9	-39.6E-9	-43.5E-9	-40.7E-9	-38.8E-9	-47.6E-9
on5	-38.5E-9	-39.1E-9	-41.2E-9	-54.7E-9	-51.7E-9	-59.4E-9	-61.3E-9	-34.9E-9	-32.5E-9	-793.5E-9
Radiation-Mean ON	-46.0E-9	-46.9E-9	-46.6E-9	-56.0E-9	-49.3E-9	-54.0E-9	-55.5E-9	-44.1E-9	-41.8E-9	-453.5E-9
Standarddeviation	10.7E-9	11.4E-9	9.5E-9	8.7E-9	7.2E-9	9.0E-9	8.6E-9	11.5E-9	10.9E-9	537.5E-9
Mean + kơ	-16.8E-9	-15.6E-9	-20.6E-9	-32.1E-9	-29.5E-9	-29.3E-9	-32.0E-9	-12.7E-9	-12.0E-9	1.0E-6
Mean - kơ	-75.2E-9	-78.2E-9	-72.7E-9	-79.8E-9	-69.2E-9	-78.7E-9	-79.0E-9	-75.6E-9	-71.7E-9	-1.9E-6
OFF-Mode				Total Dose	[krad (Si)]				Annea	ling
	PRE	10 krad	20 krad	30 krad	50 krad	100 krad	150 krad	200 krad	RT	100 °C
off1	-61.9E-9	-60.0E-9	-59.0E-9	-67.8E-9	-54.9E-9	-58.2E-9	-62.0E-9	-59.4E-9	-55.6E-9	-70.6E-9
off2	-44.2E-9	-43.3E-9	-41.6E-9	-48.2E-9	-39.0E-9	-42.3E-9	-44.4E-9	-42.5E-9	-39.9E-9	-48.7E-9
off3	-51.3E-9	-49.7E-9	-48.3E-9	-56.2E-9	-46.2E-9	-49.9E-9	-51.7E-9	-49.4E-9	-46.8E-9	-56.9E-9
off4	-35.6E-9	-34.1E-9	-33.9E-9	-39.2E-9	-30.7E-9	-33.8E-9	-36.3E-9	-33.6E-9	-31.3E-9	-38.9E-9
off5	-26.5E-9	-25.8E-9	-24.5E-9	-29.8E-9	-23.1E-9	-24.6E-9	-27.4E-9	-24.9E-9	-22.4E-9	-28.6E-9
Radiation-Mean OFF	-43.9E-9	-42.6E-9	-41.5E-9	-48.3E-9	-38.8E-9	-41.8E-9	-44.3E-9	-42.0E-9	-39.2E-9	-48.7E-9
Standarddeviation	13.7E-9	13.3E-9	13.2E-9	14.7E-9	12.5E-9	13.2E-9	13.4E-9	13.4E-9	13.0E-9	16.2E-9
Mean + kơ	-6.4E-9	-6.1E-9	-5.2E-9	-7.8E-9	-4.4E-9	-5.6E-9	-7.6E-9	-5.2E-9	-3.7E-9	-4.3E-9
Mean - kơ	-81.4E-9	-79.0E-9	-77.7E-9	-88.7E-9	-73.1E-9	-77.9E-9	-81.1E-9	-78.8E-9	-74.7E-9	-93.1E-9
Reference				Total Dose	[krad (Si)]				Annea	ling
	PRE	10 krad	20 krad	30 krad	50 krad	100 krad	150 krad	200 krad	RT	100 °C
Ref1	-35.4E-9	-32.3E-9	-33.4E-9	-36.6E-9	-29.7E-9	-33.3E-9	-33.3E-9	-34.8E-9	-31.1E-9	-38.3E-9
Min. Value	-20.0E-6	-20.0E-6	-20.0E-6	-20.0E-6	-20.0E-6	-20.0E-6	-20.0E-6	-20.0E-6	-20.0E-6	-20.0E-6







9 Results of Enhancement Calculation

9.1 Overview of Enhanced low dose rate sensitivity

No	Characteristics	Values out of specs during irradiation?	Enhancement factor applicable (ELDRS?)	max. Calculated enhancement factor	Comment
1	Collector-Emitter Breakdown Voltage	no	no		
2	Collector-Emitter Cut-	no	no		
3	off Current	no	no		
4	Emitter-Base Cutoff Current	no	no		
5	Collector-Emitter Saturation Voltage	no	no		
6	Base-Emitter Saturation Voltage	no	no		
7	Forward Current	no	no		
8	Transfer Ratio	no	no		

• All parameters are within specifications and as there is no parameters (especially the HFEs) which do not show an enhanced sensitivity, we would argue that the part is not susceptible to ELDRS.



A Fraunhofer INT

A.1. About the institute

The Fraunhofer Institute for Technological Trend Analysis INT provides scientifically sound assessments and counselling on the entire spectrum of technological developments. On this basis, the Institute conducts Technology Forecasting, making possible a long-term approach to strategic research planning. Fraunhofer INT constantly applies this competence in projects tailor-made for our clients.

Over and above these skills, we run our own experimental and theoretical research on the effects of ionizing and electromagnetic radiation on electronic components, as well as on radiation detection systems. To this end, INT is equipped with the latest measurement technology. Our main laboratory and large-scale appliances are radiation sources, electromagnetic simulation facilities and detector systems that cannot be found in this combination in any other civilian body in Germany.

For more than 40 years, INT has been a reliable partner for the Federal German Ministry of Defence, which it advises in close cooperation and for which it carries out research in technology analysis and strategic planning as well as radiation effects. INT also successfully advises and conducts research for domestic and international civilian clients: both public bodies and industry, from SMEs to DAX 30 companies.

Further information can be found on the website [1].

A.2. Business unit Nuclear Effects in Electronics and Optics

The Business Unit "Nuclear Effects in Electronic and Optics (NEO)" at Fraunhofer INT investigates the effects of ionizing radiation on electronic, optoelectronic, and photonic components and systems. Its work is based on more than 40 years of experience in that field.

NEO performs irradiation tests based on international standards and advises companies regarding radiation qualification and hardening of components and systems. The knowledge obtained in years of radiation testing is also used for the development of new radiation sensor systems. These activities are performed either at irradiation facilities installed at INT or at partner institutions to which our scientists have regular access.

A multitude of modern equipment to measure electrical and optical parameters is available. Furthermore our institute runs a precision mechanical workshop and an electronic laboratory. This enables us to conduct most of the irradiation tests without help or equipment of the customer.

The activities within NEO are:

- Investigations of the effects in all kinds of radiation environments
- Performance, analysis, and evaluation of irradiation tests done at Fraunhofer INT and external facilities



- Ensuring the operability of components and systems in typical radiation environments, such as space, nuclear facilities, medicine, or accelerators
- Consulting users and manufacturers on the use of products in radiation environments by selecting, optimizing and hardening
- Measurement of the radiation effects on optical fibers and fiber Bragg gratings (FBG)
- Development of radiation sensors based on optical fibers, FBGs, oscillating crystals, UV-EPROMs, and SRAMs
- Participation in the development of international test procedures for IEC, IEEE, NATO, and IAEA
- Since 2013 all services of the business unit are certified according to ISO 9001

A.3. Irradiation facilities

Fraunhofer INT operates several irradiation facilities on site that are dedicated to perform irradiation tests. For that purpose the design and operation characteristics are highly optimised from many decades of experience and to comply with all relevant standards and test procedures.

Furthermore Fraunhofer INT accesses regularly external facilities, partly with dedicated irradiation spots for exclusive use to Fraunhofer INT.

These irradiation facilities are:

- Co-60 irradiation sources on site to simulate the effect of total dose
- Neutron generators on site to simulate the displacement damage of heavy particles
- 450 keV X-ray irradiation facility on site
- Laser induced single event test system on site
- Dedicated proton irradiation spot at the injector cyclotron of FZ Jülich to simulate the effects of solar and trapped protons
- External Co-60 irradiation sources for high dose and high dose rate irradiations

The facilities used in the context of this work will be described in detail in the following sections.



A.4. QM-Certificate

Certificate No:	Initial certification date:	Valid:
126306-2012-AQ-GER-DAkks This is to certify that th	13. February 2013 ne management system of	29. March 2018 - 12. February 2019
Fraunho	ofer	
		echnische
has been found to conf	form to the Quality Manager	ment System standard:
ISO 9001:2015		
This certificate is valid	for the following scope:	
		nd electromagnetic radiation as ods for their characterization



B Irradiation details LDR

B.1. Irradiation facility TK100

The TK100 is a Co-60 gamma irradiator manufactured by Sauerwein Isotopentechnik, Germany. Inside the shielding container is a small radioactive pellet with a diameter of 2 mm and a length of 3 mm. The activity decreases with a physical half-life of 5.27 years. The current used radioactive pellet was installed in the irradiator at 2015-12-17. The activity at that time was 485 GBq.

In deactivated state the radioactive pellet is stored inside the shielding container allowing the operator to install the samples and conduct measurements without getting exposed to ionizing radiation. On activation, the radioactive source is pushed into the source guiding tube in less than a second irradiating the surrounding volume.

The certificate of the radioactive source can be found in Appendix B.4.

Figure 15: TK100 irradiation facility





B.2. Radiation properties of TK100

The samples are irradiated with Co-60 gamma radiation. The radioactive Co 60 isotope decays by emitting beta radiation (i.e. electrons) into a highly excited Ni-60 isotope which emits two gamma photons to reach the stable ground state. The gamma radiation has two energy levels of 1.172 MeV and 1.332 MeV.

The gamma radiation of around 1 MeV is a penetrating radiation, so the samples are irradiated completely. The shielding of the sample holder and other surrounding material between the source and the sample is negligible.

The radiation is emitted from a point-like source. Thus the dose rate \dot{D} falls off with $1/r^2$ where r is the distance from the source.

$$\dot{D}(r) = \dot{D}_0 \cdot \frac{r_0^2}{r^2}$$

B.3. Dosimetry at TK100

The dosimetry is done regularly with calibrated and ionization chambers manufactured by IBA, Germany, and PTW Freiburg, Germany.

The dose rates obtained at varying distances between 2 cm and 50 cm and in different directions relative to the source are used to develop a model of the dose rate distribution around the source as a function of distance and direction. The dose rate of an individual measurement is scaled to a reference date taking the half-life of the radioactive isotope into account. This model is constantly checked and improved with each additional measurement of dose rates.

As a result a reliable description of the dose rates inside a specific volume arranged in a given geometry in the vicinity of the irradiation source is available.

The uncertainties of the reported dose rates are given by an uncertainty evaluation according to [2] and mainly result from the uncertainties of the dosimetry and positioning of the samples.

The uncertainty evaluation for this irradiation can be found in Appendix C.



B.4. Certificate of TK100 irradiation source

	IT-Se	ervice Leipzig
		tätszertifikat nschlossene Strahlenquelle
Prüfungszeu Kunde:	gnis - Nr.:	15805 Fraunhofer Institut
Strahler/HRO Kapsel Typ: ISO Code: AFNOR Cod Zertifikat Nr.	e:	RU002 G6 ISO/99/C 64545 NF/99/C 64545 ic (i:Feuertest, c:Korrosionstest) B/012/S-96 (Rev. 10)
Radionuklid: Physikalisch Chemische F	e Form:	Co-60 fest, umschlossen Element, metallisch
Brennfleck ir Herstellungs Herstellungs	aktivität:	4,2x2,6 mm 1563,99 GBq (42,27 Ci) 19.01.2007
	bescheinigung kontaminationstest: 19.01.2007	ohne Beanstandung Ergebnis: < 185 Bq
Lecktest: Datum:	19.01.2007	ohne Beanstandung Ergebnis: dicht
Es wird besc	heinigt, daß die umschloss	eller in unserem Namen durchgeführt. sene radioaktive Strahlenquelle den Anforderungen (1999) und NF M61002 (1984) entspricht.
	te Strahler wurde in einem n Strahlerhalter Nr.:	neuen bzw. entsprechend DIN 54115 Teil 6 überprüften 7221 eingebaut.
Datum: 17.	12.2015	Signum IT-Service:
T-Service Leipzig Gm	bH, BS Haan, Bergische Straße 1	16, 42781 Haan Tel.: 02129 / 377595 Fax: 02129 / 378794



C Irradiation Documentation LDR

Irradiation Test	Documentation	Fraunhofe
Irradiation Source	TK100 (2015)	Date 13.05.201
Responsible Employee	MS	
Project Description	ESA-PowerBipolar ELDRS	
Reference Data for Do	se Rate Calculation	
Reference Activity	0.44 TBg ± 10.0%	Standard uncertainty ¹⁾
Reference Dose Rate	0.1187 Gy/s ± 2.5%	Standard uncertainty ¹⁾
Reference Distance	10 cm ± 0.5%	Standard uncertainty ¹⁾
Reference Date	01.01.1990	
Geometry of Irradiated	l Object (As defined or measur	ed):
Inner Diameter	4.50 cm ± 0.05 cm	Standard uncertainty ¹⁾
Outer Diameter	5.50 cm ± 0.05 cm	Standard uncertainty ¹⁾
Height	0.50 cm ± 0.05 cm	Standard uncertainty ¹⁾
Distances of Point Sou	rce:	
Surface of Object	60.00 cm ± 0.05 cm	Standard uncertainty ¹⁾
Object Minimum	60.04 cm ± 0.05 cm	Standard uncertainty ²⁾
Object Maximum	60.56 cm ± 0.07 cm	Standard uncertainty ²⁾
Mean Distance	60.30 cm ± 0.11 cm	Expanded uncertainty ³⁾
Dose Rates in Object		
Minimum	0.0001 Gy/s ± 2.7%	Standard uncertainty ²⁾
Mean	0.0001 Gy/s ± 2.7%	Standard uncertainty ²⁾
Maximum	0.0001 Gy/s ± 2.7%	Standard uncertainty ²⁾
Irradiation Time	20342698 s ± 1 s	Standard uncertainty ¹⁾
in MM DD HH:MM:SS		Standard uncertainty ¹⁾
Dose in Object		
Minimum	1983 Gy ± 2.7%	Standard uncertainty ²⁾
Maximum	2017 Gy ± 2.7%	Standard uncertainty ²⁾
		,
Mean	2000 Gy ± 5.4%	Expanded uncertainty ³⁾
Homogeneity	1.7%	
²⁾ Combined standard uncerta ³⁾ Determined from a combined and a coverage factor $k = 2$.	ed estimation of standard uncertainty w inty with a coverage factor k=1 d standard uncertainty (i.e., estimated st Since it can be assumed that the possibl uted with approximate standard deviatio	andard deviations of values above) e estimated values of the dose are

For the LDR campaign this only serves to document the geometry and field homogeneity. Timing calculation does not account for Co60 decay.



D Irradiation details HDR

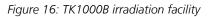
D.1. Irradiation facility TK1000B

The TK1000B is a Co-60 gamma irradiator manufactured by Sauerwein Isotopentechnik, Germany. Inside the shielding container is a small radioactive pellet with a diameter of 7 mm and a length of 10.4 mm. The activity decreases with a physical half-life of 5.27 years. The current radioactive pellet was installed in the irradiator at 2012-01-25. The activity at that time was 16526 GBq.

In deactivated state the radioactive pellet is stored inside the shielding container allowing the operator to install the samples and conduct measurements without getting exposed to ionizing radiation.

On activation, the radioactive source is pushed into the source guiding tube in less than a second irradiating the surrounding volume.

The certificate of the radioactive source can be found in Appendix D.4.







D.2. Radiation properties of TK1000B

The samples are irradiated with Co-60 gamma radiation. The radioactive Co 60 isotope decays by emitting beta radiation (i.e. electrons) into a highly excited Ni-60 isotope which emits two gamma photons to reach the stable ground state. The gamma radiation has two energy levels of 1.172 MeV and 1.332 MeV.

The gamma radiation of around 1 MeV is a penetrating radiation, so the samples are irradiated completely. The shielding of the sample holder and other surrounding material between the source and the sample is negligible.

The radiation is emitted from a point-like source. Thus the dose rate \dot{D} falls off with $1/r^2$ where r is the distance from the source.

$$\dot{D}(r) = \dot{D}_0 \cdot \frac{r_0^2}{r^2}$$

D.3. Dosimetry at TK1000B

The dosimetry is done regularly with calibrated ionisation chambers manufactured by IBA, Germany, and PTW Freiburg, Germany.

The dose rates obtained at varying distances between 2 cm and 50 cm and in different directions relative to the source are used to develop a model of the dose rate distribution around the source as a function of distance and direction. The dose rate of an individual measurement is scaled to a reference date taking the half-life of the radioactive isotope into account. This model is constantly checked and improved with each additional measurement of dose rates.

As a result a reliable description of the dose rates inside a specific volume arranged in a given geometry in the vicinity of the irradiation source is available.

The uncertainties of the reported dose rates are given by an uncertainty evaluation according to [2] and mainly result from the uncertainties of the dosimetry and positioning of the samples.

The uncertainty evaluation for this irradiation can be found in Appendix E.



D.4. Certificate of TK1000B irradiation source

	IT-S	Service Leipzig
		Iitätszertifikat TK 1000 B ür umschlossene Strahlenquelle TK 1000 B
Prüfu Kunde	ngszeugnis - Nr.: ə:	12061 Frauenhofer Institut
Kapse ISO C AFNC	ler/HRQ Ident. Nr.: el Typ: code: DR Code: kat Nr.:	001-2010(GK60R01 GK60R01 ISO/99/E 65546 NF/99/E 65546 RUS/5614/S-96 (Rev. 0)
Physil	nuklid: kalische Form: ische Form:	Co-60 fest, umschlossen metallisch
Herste	ifleck in mm x mm: ellungsaktivität: ellungsdatum:	7,0x10,4 mm 20102,1 GBq (543,3 Ci) 30.07.2010
Dich	theitsbescheinigung	
Oberf Datun	lächenkontaminationstest: n: 30.07.2010	ohne Beanstandung Ergebnis: < 185 Bq
Leckte		ohne Beanstandung Ergebnis: dicht
Es wir	d bescheinigt, daß die umsch	lersteller in unserem Namen durchgeführt. Ilossene radioaktive Strahlenquelle den Anforderungen 119 (1999) und NF M61002 (1984) entspricht.
	genannte Strahler wurde in ei assenen Strahlerhalter Nr.:	nem neuen bzw. entsprechend DIN 54115 Teil 6 überprüften eingebaut.
Datum:	25.01.2012	Signum IT-Service:
		1. H from2



E Irradiation documentation HDR

Irradiation Source	TK1000B (2012)		Date 13.05.2016
Responsible Employee	MS		
Project Description	NEO-14-086 HDR(3	- 2N7370/2N	7371)
Reference Data for Do	se Rate Calculation		
Reference Activity	8.00 TBq ±		Standard uncertainty ¹⁾
Reference Dose Rate	2.35 Gy/s ±	2.5%	Standard uncertainty ¹⁾
Reference Distance Reference Date	<u>10 cm</u> ± 01.01.1990	0.5%	Standard uncertainty ¹⁾
Geometry of Irradiated	l Object (As defined	or measure	ed):
Inner Diameter	4.50 cm ±	0.05 cm	Standard uncertainty ¹⁾
Outer Diameter	5.50 cm ±	0.05 cm	Standard uncertainty ¹⁾
Height	0.50 cm ±	0.05 cm	Standard uncertainty ¹⁾
Distances of Point Sou	rce:		
Surface of Object	13.95 cm ±	0.05 cm	Standard uncertainty ¹⁾
Object Minimum		0.05 cm	Standard uncertainty ²⁾
Object Maximum	14.72 cm ±		Standard uncertainty ²⁾
Mean Distance	14.42 cm ±	0.11 cm	Expanded uncertainty ³⁾
Dose Rates in Object			
Minimum	0.0291 Gy/s ±	2.9%	Standard uncertainty ²⁾
Mean	0.0303 Gy/s ±	2.8%	Standard uncertainty ²⁾
Maximum	0.0316 Gy/s ±	2.8%	Standard uncertainty ²⁾
Irradiation Time	65943 s ±	1 s	Standard uncertainty ¹⁾
in DD HH:MM:SS	00 18:19:03 ±	1 s	Standard uncertainty ¹⁾
Dose in Object			
Minimum	1919 Gy ±	2.9%	Standard uncertainty ²⁾
Maximum	2086 Gy ±	2.8%	Standard uncertainty ²⁾
Mean	2000 Gy ±	5.6%	Expanded uncertainty ³⁾
Homogeneity		8.3%	, ,

believed to lie in the interval given with a level of confidence of approximately 95 %.

Standard Irradiation Test Documentation Sheet, 2015-12-